#### **EXHIBIT N**

#### **LUMP SUM AMENDMENT AGREEMENT FORM**

Pursuant to Sections 3B and 5A of the Design Build Agreement, dated	_, between
Pinellas County, Florida ("Owner") and ("Design Builder"), for the design and construction of the	("Project"),
Owner and Design Builder establish the Lump Sum Price and Contract Time for all the Work a	is set forth
below:	

#### **ARTICLE 1**

#### **SCOPE OF WORK**

The scope of the Work consists of the design and construction of the Project in accordance with the Agreement, this Amendment and other Contract Documents listed as Attachments 1 through 7 below, which are hereby incorporated into and made a part of the Amendment by this reference:

Attachment Number	Description	Pages	Dated
1.	List of Drawings and Specifications	<u>1</u> through <u>7</u>	May 2020
2.	Schedule of Values	1 through 2	July 2021
3.	Clarifications, & Exclusions	1_through 3_	May 2020
4.	Completion Schedule	1 through 3	July 2021
5.	List of Subcontractors and Major Suppliers	1 through 1	May 2020
6.	Allowances	<u>1</u> through <u>4</u>	July 2021

#### **DIRECT PURCHASES**

The Owner, at its sole discretion, may elect to directly purchase materials and/or equipment included in the Guaranteed Maximum Price in order to take advantage of tax savings. Should the Owner elect to purchase materials and/or equipment directly, the general procedure shall be as follows:

- 1. All subcontracts shall be competitively bid by the Design Builder as outlined in other sections of this Agreement.
- 2. Each selected subcontractor shall submit a documented list of materials and/or equipment in the scope of its work in excess of \$15,000 along with the amount of sales tax applicable to such material and/or equipment.
- 3. The Design Builder shall forward these lists to the Owner, and the Owner shall obtain a purchase order for each item.
- 4. Once purchase orders have been obtained by the Owner for direct payment of these items, the Design Builder shall remove their direct cost from the schedule of Values accompanying its monthly pay applications. Tax savings realized from the Owner's direct purchase of each item, shall be transferred in the Schedule of Values to the line item for the Owner's Contingency. No retainage will be held on Direct Purchase material.
- 5. The Design Builder will order the materials as approved by the Owner (County Project Manager).
- 6. Invoices will be delivered directly to the Design Builder.
- 7. The Design Builder will develop and prepare a detailed summary of all direct purchase items along with their associated asset assignments to the appropriate corresponding County departments and stakeholders and locations in the buildings.
- 8. The Design Builder and the Owner will sign off on the packing slips to ensure materials ordered were received.
- 9. Design Builder will match the invoices to the packing slips and submit to the Owner (Pinellas County's Finance Department) via email to <a href="mailto:ClerkFinanceDivisionFixedAssets@co.pinellas.fl.us">ClerkFinanceDivisionFixedAssets@co.pinellas.fl.us</a> to ensure the vendor/subcontractor is paid timely. The invoices must be received in a timely manner in order to comply with Section 218.735, *Florida Statutes* "Local Government Prompt Payment Act". Design Builder should date and time stamp all direct purchases invoices.

#### **ARTICLE 2**

#### **LUMP SUM PRICE**

- 2.1 The Lump Sum Price for the Work, as defined in Section 3B of the Agreement, is eleven million, nine hundred and twenty-one thousand, five hundred and four Dollars and 00/100 (\$11,921,504.00).
- 2.2 Monthly installment payment of the Lump Sum Price shall be based upon the percent completion of the designated portion of the Work for each particular month.
- 2.3 In order to efficiently and timely address certain Change Order situations that may arise during Phase 2, the parties have agreed to establish an Owner controlled contingency within the Lump Sum Price in the amount of two hundred thousand dollars and 00/100 (\$200,000.00) ("Owner's Contingency"). The Design Builder acknowledges and agrees that any change work which is to be charged against the Owner's Contingency must be approved in advance in a Change Order or Construction Change Directive signed by the County Project Manager\_with supporting documentation. The Owner reserves the right, at its sole discretion, to withhold its consent on Owner's Contingency expenditures. Unused Owner's Contingency remaining at Substantial Completion will be deducted from the Lump Sum Price. Design Builder has no entitlement to any portion of any unused Owner's Contingency.
- 2.4 If the parties agree to establish Allowances within the Lump Sum Price, said Allowances items and amounts will be identified in Attachment 6. Design Builder shall not proceed with any portion of the Work associated with the aforesaid Allowances ("Allowance Work") without first obtaining Owner's express written authorization to proceed with said Allowance Work.
- 2.5 Design Builder recognizes that this Contract includes work for trench excavation in excess of five feet deep. Design Builder acknowledges the requirements set forth in Section 553.63 of the Florida Statutes titled Trench Safety Act. Design Builder certifies that the required trench safety standards will be in effect during the period of construction of the Project and Design Builder agrees to comply with all such required trench safety standards.
- 2.5.1 The amount of ten thousand dollars and 00/100 **(\$10,000.00)** has been separately identified in Attachment 2, Schedule of Values, for the cost of compliance with the required trench safety standards; said amount is included within the Lump Sum Price.

#### **ARTICLE 3**

#### CONTRACT TIME

- 3.1 The Phase 2 Commencement Date for the Work is September 29, 2021. The total period of time beginning with the Phase 2 Commencement Date through the date required for Substantial Completion of the Work is 405 days ("Contract Time"). THE SUBSTANTIAL COMPLETION DATE IS THEREFORE ESTABLISHED AS May 11, 2023.
- 3.2 Pursuant to this Agreement, the parties have established a liquidated damage rate for reasons stated therein, which the parties acknowledge and agree apply to this Amendment and Design Builder's responsibility to complete the Work within the Contract Time as stated herein. Accordingly, the liquidated damage rate established in this Agreement shall be assessed from Design Builder for each calendar day Design Builder fails to achieve Substantial Completion for the Designated Work within the Contract Time.

#### **ARTICLE 4**

#### **MISCELLANEOUS**

4.1 Except as expressly modified herein, the terms and conditions of the Agreement remain unchanged. In the event of a conflict between the terms of this Amendment and those of the Agreement, Owner and Design Builder agree that the terms of this Amendment shall prevail and control.

Owner: PINELLAS COUNTY, by and through its	Design Build	er: PCL Construction, Inc	
<b>Board of County Commissioners</b>			(/ ( )-
		1.0	- 11
By:	By: Mu	kongny	Blan
Print Name:	Print Name:	Mike McKinney	Shawn W. Britton
		President	Secretary / Treasurer
Its:	Its:		
Date:	Date:	8-9-2021	·

## APPROVED AS TO FORM

By: <u>Jacina Parson</u>
Office of the County Attorney







Contract # 178-0407-NC (SS)

SPECIFICATIONS												
DIVISION 00 - GENERAL REQUIREMENTS												
00_75_00	SPECIAL PROVISIONS AND SUPPLEMENTAL TECHNICAL SPECIFICATIONS											
	DIVISION 01 - GENERAL REQUIREMENTS											
01 11 00	MAY, 2020											
01 14 00	WORK RESTRICTIONS	MAY, 2020										
01 33 00	SUBMITTAL PROCEDURES	MAY, 2020										
01 35 21	SELECTIVE ALTERATIONS AND DEMOLITION	MAY, 2020										
01_35_22	SAFETY PLAN	MAY, 2020										
01_35_45	PREVENTION, CONTROL, & ABATEMENT OF EROSION & WATER POLLUTION	MAY, 2020										
01_41_00	REGULATORY REQUIREMENTS	MAY, 2020										
01_42_13	ABBREVIATIONS AND ACRONYMS	MAY, 2020										
01_45_00	QUALITY CONTROL	MAY, 2020										
01_45_24	SPECIAL TESTS AND INSPECTIONS	MAY, 2020										
01_50_00	TEMPORARY FACILITIES AND CONTROLS	MAY, 2020										
01_60_00	PRODUCT REQUIREMENTS	MAY, 2020										
01_71_23	FIELD ENGINEERING	MAY, 2020										
01_75_17	COMMISSIONING	MAY, 2020										
01_75_18	DISINFECTION	MAY, 2020										
01_77_00	CLOSEOUT PROCEDURES	MAY, 2020										
01_78_23	OPERATION AND MAINTENANCE DATA	MAY, 2020										
	DIVIDION OF CONCESS											
00 04 04	DIVISION 03 - CONCRETE	MAN/ 0000										
03_01_04	STRUCTURAL CONCRETE REPAIR	MAY, 2020										
03_11_07	CONCRETE FORMWORK	MAY, 2020										
03_15_00	CONCRETE ACCESSORIES	MAY, 2020										
03_15_14	HYDROPHILIC RUBBER WATERSTOP	MAY, 2020										
03_20_00	CONCRETE REINFORCING	MAY, 2020										
03_21_17	ADHESIVE-BONDED REINFORCING BARS AND ALL THREAD RODS IN CONCRETE	MAY, 2020										
03 30 00	CAST-IN-PLACE CONCRETE	MAY, 2020										
03_35_29	TOOLED CONCRETE FINISHING	MAY, 2020										
03_60_00	GROUTING	MAY, 2020										
03_63_01	EPOXIES	MAY, 2020										
03 64 24	EPOXY INJECTION SYSTEM	MAY, 2020										
00_0+_2+	EL OXI INGEGLICITO TO TELM	1417 (1, 2020										
	DIVISION 05 - METALS	I I										
05 05 04	MECHANICAL ANCHORING AND FASTENING TO	NAAV 0000										
05_05_24	CONCRETE AND MASONRY	MAY, 2020										
05_12_00	STRUCTURAL STEEL	MAY, 2020										
05_14_05	STRUCTURAL ALUMINUM	MAY, 2020										
05_50_00	METAL FABRICATIONS	MAY, 2020										
	DIVISION OF WOOD DI ASTICS AND COMPOSITE											
06 90 45	DIVISION 06 - WOOD, PLASTICS, AND COMPOSITE FIBERGLASS REINFORCED PLASTIC											
06_80_15	I IDENOLASS REINFORGED PLASTIC	MAY, 2020										







Contract # 178-0407-NC (SS)

DIVISION 07 - THERMAL AND MOISTURE PROTECTION							
07_90_00	JOINT SEALANTS	MAY, 2020					
01_00_00	0011110271211110	100 11, 2020					
	DIVISION 09 - FINISHES	I					
09_96_01	HIGH-PERFORMANCE COATINGS	MAY, 2020					
09_90_01	THIGH-FERFORMANCE COATINGS	IVIA 1 , 2020					
	DIVISION 40 SPECIAL TIES						
10 11 00	DIVISION 10 - SPECIALTIES	MAN 2020					
10_14_00	SIGNAGE	MAY, 2020					
	DIVISION 13 - SPECIAL CONSTRUCTION	T					
13_34_19	METAL BUILDING SYSTEMS	MAY, 2020					
	DIVISION 22 - PLUMBING	T					
	EMERGENCY EYE/FACE WASH AND SHOWER						
22_45_17	EQUIPMENT	MAY, 2020					
	DIVISION 26 - ELECTRICAL						
26_05_00	COMMON WORK RESULTS FOR ELECTRICAL	MAY, 2020					
	HAZARDOUS CLASSIFIED AREA						
26_05_02	CONSTRUCTION	MAY, 2020					
	LOW VOLTAGE MOTORS UP TO 500						
26_05_09	HORSEPOWER	MAY, 2020					
26_05_18	600-VOLT OR LESS WIRES AND CABLES	MAY, 2020					
26_05_20	FIBER OPTIC CABLE AND APPURTENANCES	MAY, 2020					
26_05_21	LOW VOLTAGE WIRE CONNECTIONS	MAY, 2020					
26_05_26	GROUNDING AND BONDING	MAY, 2020					
26_05_29	HANGERS AND SUPPORTS	MAY, 2020					
26_05_33	CONDUITS	MAY, 2020					
26_05_34	BOXES	MAY, 2020					
26_05_44	DUCT BANKS	MAY, 2020					
26_05_53	IDENTIFICATION FOR ELECTRICAL SYSTEMS	MAY, 2020					
26 06 01	CONDUIT SCHEDULE	MAY, 2020					
26_08_50	FIELD ELECTRICAL ACCEPTANCE TESTS	MAY, 2020					
26_22_14	DRY-TYPE TRANSFORMERS	MAY, 2020					
26_24_16	PANELBOARDS	MAY, 2020					
26 27 26	WIRING DEVICES	MAY, 2020					
	LOW VOLTAGE MOLDED CASE CIRCUIT						
26_28_01	BREAKERS	MAY, 2020					
26 28 17	DISCONNECT SWITCHES	MAY, 2020					
<del>-</del> -	VARIABLE FREQUENCY DRIVES 0.50 - 50	,					
26_29_24	HORSEPOWER	MAY, 2020					
26_41_01	LIGHTNING PROTECTION	MAY, 2020					
26_43_14	SURGE PROTECTIVE DEVICES	MAY, 2020					
26_50_10	LIGHTING: LED LUMINAIRES	MAY, 2020					
<del>-</del>		,					
	DIVISION 31 - EARTHWORK	•					
31_00_00	EARTHWORK (TO BE INCLUDED AT 100%)	MAY, 2020					
<u> </u>	SOILS AND AGGREGATES FOR EARTHWORK	11 1., 2020					
31_05_15	(TO BE INCLUDED AT 100%)	MAY, 2020					
31_00_10	CONTROLLED LOW STRENGTH MATERIAL	100.01, 2020					
31_23_24	(CLSM) (TO BE INCLUDED AT 100%)	MAY, 2020					
JJ_ T	1 (0-0) (10 00(000000 / 100/0)	1 , 2020					







Contract # 178-0407-NC (SS)

31 23 35   TRENCHING (TO BE INCLUDED AT 100%)   MAY, 2020										
STATE	31_23_35	TRENCHING (TO BE INCLUDED AT 100%)	MAY, 2020							
31_50_00   BE INCLUDED AT 100%   MAY, 2020	31_34_07	LOW DENSITY CELLULAR CONCRETE FILL	MAY, 2020							
31_50_00   BE INCLUDED AT 100%   MAY, 2020		EXCAVATION SUPPORT AND PROTECTION (TO								
DIVISION 32 - EXTERIOR IMPROVEMENTS	31_50_00		MAY, 2020							
DIVISION 40 - PROCESS INTEGRATION   MAY, 2020	31_63_30	DRILLED CONCRETE PIERS	MAY, 2020							
DIVISION 40 - PROCESS INTEGRATION   MAY, 2020										
NAY, 2020   DIVISION 40 - PROCESS INTEGRATION										
DIVISION 40 - PROCESS INTEGRATION										
01 COMMON WORK RESULTS FOR GENERAL   PIPING - PLANT	32_01_15	32_01_15   REHABILITATION								
01 COMMON WORK RESULTS FOR GENERAL   PIPING - PLANT										
40_05_00         PIPING - PLANT         MAY, 2020           40_05_00         03 PIPE IDENTIFICATION - PLANT         MAY, 2020           40_05_00         09 PIPING SYSTEMS TESTING - PLANT         MAY, 2020           40_05_06         01 PIPING SPECIALTIES         MAY, 2020           40_05_06         10 STRAINERS         MAY, 2020           40_05_06         55 PIPING INSULATION         MAY, 2020           40_05_07         01 PIPE SUPPORTS         MAY, 2020           03 PREFORMED CHANNEL PIPE SUPPORT         SYSTEM         MAY, 2020           40_05_19         01 DUCTILE IRON PIPE: AWWA C151 - PLANT         MAY, 2020           40_05_51         01 COMMON WORK RESULTS FOR VALVES         MAY, 2020           40_05_52         SPECIALTY VALVES         MAY, 2020           40_05_57         13 MANUAL ACTUATORS         MAY, 2020           40_05_57         24 ELECTRIC ACTUATORS         MAY, 2020           40_05_59         STEEL SLIDE GATES         MAY, 2020           40_05_62         PLUG VALVES         MAY, 2020           40_05_63         BALL VALVES         MAY, 2020           40_05_64         BUTTERFLY VALVES         MAY, 2020           40_05_65         10 GATE, GLOBE, AND ANGLE VALVES         MAY, 2020           40_05_65 <td></td> <td>I</td> <td>1</td>		I	1							
40_05_00         03 PIPE IDENTIFICATION - PLANT         MAY, 2020           40_05_00         09 PIPING SYSTEMS TESTING - PLANT         MAY, 2020           40_05_06         01 PIPING SPECIALTIES         MAY, 2020           40_05_06         10 STRAINERS         MAY, 2020           40_05_07         10 PIPIE SUPPORTS         MAY, 2020           40_05_07         01 PIPE SUPPORTS         MAY, 2020           40_05_19         01 DUCTILE IRON PIPE: AWWA C151 - PLANT         MAY, 2020           40_05_19         01 DUCTILE IRON PIPE: AWWA C151 - PLANT         MAY, 2020           40_05_51         01 COMMON WORK RESULTS FOR VALVES         MAY, 2020           40_05_51         01 COMMON WORK RESULTS FOR VALVES         MAY, 2020           40_05_57         24 ELECTRIC ACTUATORS         MAY, 2020           40_05_57         24 ELECTRIC ACTUATORS         MAY, 2020           34 HEAVY-DUTY FABRICATED STAINLESS         MAY, 2020           40_05_57         24 ELECTRIC ACTUATORS         MAY, 2020           40_05_63         BALL VALVES         MAY, 2020           40_05_63         BALL VALVES         MAY, 2020           40_05_63         BALL VALVES         MAY, 2020           40_05_65         01 GATE, GLOBE, AND ANGLE VALVES         MAY, 2020										
40_05_00         09 PIPING SYSTEMS TESTING - PLANT         MAY, 2020           40_05_06         01 PIPING SPECIALTIES         MAY, 2020           40_05_06         55 PIPING INSULATION         MAY, 2020           40_05_07         01 PIPE SUPPORTS         MAY, 2020           40_05_07         01 PIPE SUPPORTS         MAY, 2020           40_05_07         3YSTEM         MAY, 2020           40_05_19         01 DUCTILE IRON PIPE: AWWA C151 - PLANT         MAY, 2020           40_05_51         01 COMMON WORK RESULTS FOR VALVES         MAY, 2020           40_05_52         3PECIALTY VALVES         MAY, 2020           40_05_57         13 MANUAL ACTUATORS         MAY, 2020           40_05_57         24 ELECTRIC ACTUATORS         MAY, 2020           40_05_57         24 ELECTRIC ACTUATORS         MAY, 2020           40_05_57         24 ELECTRIC ACTUATORS         MAY, 2020           40_05_67         3BALVALVES         MAY, 2020           40_05_63         BALL VALVES         MAY, 2020           40_05_64         BUTTERFLY VALVES         MAY, 2020           40_05_65         10 GATE, GLOBE, AND ANGLE VALVES         MAY, 2020           40_05_65         24 CHECK VALVES         MAY, 2020           40_05_67         40 AUTOMATI			1							
40_05_06         01 PIPING SPECIALTIES         MAY, 2020           40_05_06         10 STRAINERS         MAY, 2020           40_05_06         55 PIPING INSULATION         MAY, 2020           40_05_07         01 PIPE SUPPORTS         MAY, 2020           40_05_07         03 PREFORMED CHANNEL PIPE SUPPORT         MAY, 2020           40_05_07         SYSTEM         MAY, 2020           40_05_19         01 DUCTILE IRON PIPE: AWWA C151 - PLANT         MAY, 2020           40_05_31         01 PLASTIC PIPING AND TUBING         MAY, 2020           40_05_52         SPECIALTY VALVES         MAY, 2020           40_05_57         13 MANUAL ACTUATORS         MAY, 2020           40_05_57         24 ELECTRIC ACTUATORS         MAY, 2020           40_05_57         24 ELECTRIC ACTUATORS         MAY, 2020           40_05_58         STEEL SLIDE GATES         MAY, 2020           40_05_63         BALL VALVES         MAY, 2020           40_05_64         BUTTERTLY VALVES         MAY, 2020           40_05_65         24 CHECK VALVES         MAY, 2020           40_05_65         24 CHECK VALVES         MAY, 2020           40_05_67         40 AUTOMATIC AIR AND VACUUM VALVES         MAY, 2020           40_61_00         CONTROL STRATEGIE			· ·							
40_05_06         10 STRAINERS         MAY, 2020           40_05_06         55 PIPING INSULATION         MAY, 2020           40_05_07         01 PIPE SUPPORTS         MAY, 2020           40_05_07         03 PREFORMED CHANNEL PIPE SUPPORT         MAY, 2020           40_05_07         SYSTEM         MAY, 2020           40_05_19         01 DUCTILE IRON PIPE: AWWA C151 - PLANT         MAY, 2020           40_05_31         01 PLASTIC PIPING AND TUBING         MAY, 2020           40_05_51         01 COMMON WORK RESULTS FOR VALVES         MAY, 2020           40_05_52         SPECIALTY VALVES         MAY, 2020           40_05_57         13 MANUAL ACTUATORS         MAY, 2020           40_05_57         24 ELECTRIC ACTUATORS         MAY, 2020           34 HEAVY-DUTY FABRICATED STAINLESS         MAY, 2020           40_05_59         STEEL SLIDE GATES         MAY, 2020           40_05_62         PLUG VALVES         MAY, 2020           40_05_63         BALL VALVES         MAY, 2020           40_05_64         BUTTERFLY VALVES         MAY, 2020           40_05_65         01 GATE, GLOBE, AND ANGLE VALVES         MAY, 2020           40_05_67         RELIEF VALVES         MAY, 2020           40_05_67         RELIEF VALVES			·							
40_05_06         55 PIPING INSULATION         MAY, 2020           40_05_07         01 PIPE SUPPORTS         MAY, 2020           03 PREFORMED CHANNEL PIPE SUPPORT         MAY, 2020           40_05_07         SYSTEM         MAY, 2020           40_05_19         01 DUCTILE IRON PIPE: AWWA C151 - PLANT         MAY, 2020           40_05_31         01 PLASTIC PIPING AND TUBING         MAY, 2020           40_05_51         01 COMMON WORK RESULTS FOR VALVES         MAY, 2020           40_05_52         SPECIALTY VALVES         MAY, 2020           40_05_57         13 MANUAL ACTUATORS         MAY, 2020           40_05_57         24 ELECTRIC ACTUATORS         MAY, 2020           34 HEAVY-DUTY FABRICATED STAINLESS         MAY, 2020           40_05_59         STEEL SLIDE GATES         MAY, 2020           40_05_63         BALL VALVES         MAY, 2020           40_05_63         BALL VALVES         MAY, 2020           40_05_63         BALL VALVES         MAY, 2020           40_05_65         01 GATE, GLOBE, AND ANGLE VALVES         MAY, 2020           40_05_67         RELIEF VALVES         MAY, 2020           40_05_67         RELIEF VALVES         MAY, 2020           40_05_67         40 AUTOMATIC AIR AND VACUUM VALVES         MAY,			i i							
40_05_07			i i							
03 PREFORMED CHANNEL PIPE SUPPORT   SYSTEM			·							
40_05_07         SYSTEM         MAY, 2020           40_05_19         01 DUCTILE IRON PIPE: AWWA C151 - PLANT         MAY, 2020           40_05_31         01 PLASTIC PIPING AND TUBING         MAY, 2020           40_05_51         01 COMMON WORK RESULTS FOR VALVES         MAY, 2020           40_05_52         SPECIALTY VALVES         MAY, 2020           40_05_57         13 MANUAL ACTUATORS         MAY, 2020           40_05_57         24 ELECTRIC ACTUATORS         MAY, 2020           40_05_59         STEEL SLIDE GATES         MAY, 2020           40_05_62         PLUG VALVES         MAY, 2020           40_05_63         BALL VALVES         MAY, 2020           40_05_63         BALL VALVES         MAY, 2020           40_05_64         BUTTERFLY VALVES         MAY, 2020           40_05_65         10 GATE, GLOBE, AND ANGLE VALVES         MAY, 2020           40_05_65         24 CHECK VALVES         MAY, 2020           40_05_67         RELIEF VALVES         MAY, 2020           40_05_67         40 AUTOMATIC AIR AND VACUUM VALVES         MAY, 2020           40_61_00         CONTROL STRATEGIES         MAY, 2020           40_61_16         SPECIFIC CONTROL STRATEGIES         MAY, 2020           40_61_16         SPECIFIC C	40_05_07		MAY, 2020							
40_05_19         01 DUCTILE IRON PIPE: AWWA C151 - PLANT         MAY, 2020           40_05_31         01 PLASTIC PIPING AND TUBING         MAY, 2020           40_05_51         01 COMMON WORK RESULTS FOR VALVES         MAY, 2020           40_05_52         SPECIALTY VALVES         MAY, 2020           40_05_57         13 MANUAL ACTUATORS         MAY, 2020           40_05_57         24 ELECTRIC ACTUATORS         MAY, 2020           40_05_59         STEEL SLIDE GATES         MAY, 2020           40_05_62         PLUG VALVES         MAY, 2020           40_05_63         BALL VALVES         MAY, 2020           40_05_64         BUTTERFLY VALVES         MAY, 2020           40_05_65         01 GATE, GLOBE, AND ANGLE VALVES         MAY, 2020           40_05_65         24 CHECK VALVES         MAY, 2020           40_05_67         RELIEF VALVES         MAY, 2020           40_05_67         40 AUTOMATIC AIR AND VACUUM VALVES         MAY, 2020           40_61_00         CONTROL AND INSTRUMENTATION SYSTEMS         MAY, 2020           40_61_15         CONTROL STRATEGIES         MAY, 2020           40_61_16         SPECIFIC CONTROL STRATEGIES         MAY, 2020           40_61_16         SPECIFIC CONTROL STRATEGIES         MAY, 2020	40 05 07		MAY 2020							
40_05_31         01 PLASTIC PIPING AND TUBING         MAY, 2020           40_05_51         01 COMMON WORK RESULTS FOR VALVES         MAY, 2020           40_05_52         SPECIALTY VALVES         MAY, 2020           40_05_57         13 MANUAL ACTUATORS         MAY, 2020           40_05_57         24 ELECTRIC ACTUATORS         MAY, 2020           34 HEAVY-DUTY FABRICATED STAINLESS         MAY, 2020           40_05_59         STEEL SLIDE GATES         MAY, 2020           40_05_62         PLUG VALVES         MAY, 2020           40_05_63         BALL VALVES         MAY, 2020           40_05_64         BUTTERFLY VALVES         MAY, 2020           40_05_65         01 GATE, GLOBE, AND ANGLE VALVES         MAY, 2020           40_05_65         24 CHECK VALVES         MAY, 2020           37 PRESSURE REDUCING AND PRESSURE         MAY, 2020           40_05_67         40 AUTOMATIC AIR AND VACUUM VALVES         MAY, 2020           40_61_00         CONTROL AND INSTRUMENTATION SYSTEMS         MAY, 2020           40_61_15         CONTROL STRATEGIES         MAY, 2020           40_61_16         SPECIFIC CONTROL STRATEGIES         MAY, 2020           40_61_16         SPECIFIC CONTROL STRATEGIES         MAY, 2020           40_67_01         AN										
40_05_51         01 COMMON WORK RESULTS FOR VALVES         MAY, 2020           40_05_52         SPECIALTY VALVES         MAY, 2020           40_05_57         13 MANUAL ACTUATORS         MAY, 2020           40_05_57         24 ELECTRIC ACTUATORS         MAY, 2020           34 HEAVY-DUTY FABRICATED STAINLESS         MAY, 2020           40_05_69         STEEL SLIDE GATES         MAY, 2020           40_05_62         PLUG VALVES         MAY, 2020           40_05_63         BALL VALVES         MAY, 2020           40_05_64         BUTTERFLY VALVES         MAY, 2020           40_05_65         01 GATE, GLOBE, AND ANGLE VALVES         MAY, 2020           40_05_65         24 CHECK VALVES         MAY, 2020           40_05_67         RELIEF VALVES         MAY, 2020           40_05_67         40 AUTOMATIC AIR AND VACUUM VALVES         MAY, 2020           40_61_00         CONTROL AND INSTRUMENTATION SYSTEMS         MAY, 2020           40_61_15         CONTROL STRATEGIES         MAY, 2020           40_61_16         SPECIFIC CONTROL STRATEGIES         MAY, 2020           40_64_01         CONTROL SYSTEMS: PROGRAMMABLE LOGIC         MAY, 2020           40_67_01         AND PANEL COMPONENTS         MAY, 2020           40_71_15			, , , , , , , , , , , , , , , , , , ,							
40_05_52         SPECIALTY VALVES         MAY, 2020           40_05_57         13 MANUAL ACTUATORS         MAY, 2020           40_05_57         24 ELECTRIC ACTUATORS         MAY, 2020           34 HEAVY-DUTY FABRICATED STAINLESS         MAY, 2020           40_05_69         STEEL SLIDE GATES         MAY, 2020           40_05_62         PLUG VALVES         MAY, 2020           40_05_63         BALL VALVES         MAY, 2020           40_05_64         BUTTERFLY VALVES         MAY, 2020           40_05_65         01 GATE, GLOBE, AND ANGLE VALVES         MAY, 2020           40_05_65         24 CHECK VALVES         MAY, 2020           40_05_67         RELIEF VALVES         MAY, 2020           40_05_67         40 AUTOMATIC AIR AND VACUUM VALVES         MAY, 2020           40_05_67         40 AUTOMATIC AIR AND VACUUM VALVES         MAY, 2020           40_61_00         CONTROL AND INSTRUMENTATION SYSTEMS         MAY, 2020           40_61_15         CONTROL STRATEGIES         MAY, 2020           40_61_16         SPECIFIC CONTROL STRATEGIES         MAY, 2020           40_64_01         CONTROL SYSTEMS: PROGRAMMABLE LOGIC         MAY, 2020           40_67_01         AND PANEL COMPONENTS         MAY, 2020           40_71_15										
40_05_57         13 MANUAL ACTUATORS         MAY, 2020           40_05_57         24 ELECTRIC ACTUATORS         MAY, 2020           34 HEAVY-DUTY FABRICATED STAINLESS         MAY, 2020           40_05_59         STEEL SLIDE GATES         MAY, 2020           40_05_62         PLUG VALVES         MAY, 2020           40_05_63         BALL VALVES         MAY, 2020           40_05_64         BUTTERFLY VALVES         MAY, 2020           40_05_65         01 GATE, GLOBE, AND ANGLE VALVES         MAY, 2020           40_05_65         24 CHECK VALVES         MAY, 2020           37 PRESSURE REDUCING AND PRESSURE         MAY, 2020           40_05_67         40 AUTOMATIC AIR AND VACUUM VALVES         MAY, 2020           40_05_67         40 AUTOMATIC AIR AND VACUUM VALVES         MAY, 2020           40_61_00         CONTROL AND INSTRUMENTATION SYSTEMS         MAY, 2020           40_61_15         CONTROL STRATEGIES         MAY, 2020           40_61_16         SPECIFIC CONTROL STRATEGIES         MAY, 2020           40_64_01         CONTROL SYSTEMS: PANELS, ENCLOSURES, AND PANEL COMPONENTS         MAY, 2020           40_71_15         FLOW MEASUREMENT: MAGNETIC FLOW         MAY, 2020           40_71_43         (VARIABLE AREA FLOWMETERS)         MAY, 2020      <										
40_05_57         24 ELECTRIC ACTUATORS         MAY, 2020           40_05_59         STEEL SLIDE GATES         MAY, 2020           40_05_62         PLUG VALVES         MAY, 2020           40_05_63         BALL VALVES         MAY, 2020           40_05_64         BUTTERFLY VALVES         MAY, 2020           40_05_65         01 GATE, GLOBE, AND ANGLE VALVES         MAY, 2020           40_05_65         24 CHECK VALVES         MAY, 2020           40_05_67         RELIEF VALVES         MAY, 2020           40_05_67         40 AUTOMATIC AIR AND VACUUM VALVES         MAY, 2020           COMMON WORK RESULTS FOR PROCESS         MAY, 2020           40_61_00         CONTROL AND INSTRUMENTATION SYSTEMS         MAY, 2020           40_61_15         CONTROL STRATEGIES         MAY, 2020           40_61_16         SPECIFIC CONTROL STRATEGIES         MAY, 2020           40_64_01         CONTROL SYSTEMS: PROGRAMMABLE LOGIC         MAY, 2020           40_67_01         AND PANEL COMPONENTS         MAY, 2020           40_71_15         FLOW MEASUREMENT: MAGNETIC FLOW         MAY, 2020           40_71_43         (VARIABLE AREA FLOWMETERS)         MAY, 2020           40_71_79         FLOW MEASUREMENT: SWITCHES         MAY, 2020			i i							
40_05_59       STEEL SLIDE GATES       MAY, 2020         40_05_62       PLUG VALVES       MAY, 2020         40_05_63       BALL VALVES       MAY, 2020         40_05_64       BUTTERFLY VALVES       MAY, 2020         40_05_65       01 GATE, GLOBE, AND ANGLE VALVES       MAY, 2020         40_05_65       24 CHECK VALVES       MAY, 2020         40_05_67       RELIEF VALVES       MAY, 2020         40_05_67       40 AUTOMATIC AIR AND VACUUM VALVES       MAY, 2020         40_61_00       CONTROL AND INSTRUMENTATION SYSTEMS       MAY, 2020         40_61_15       CONTROL STRATEGIES       MAY, 2020         40_61_16       SPECIFIC CONTROL STRATEGIES       MAY, 2020         40_64_01       CONTROL SYSTEMS: PROGRAMMABLE LOGIC       MAY, 2020         40_64_01       CONTROL SYSTEMS: PROGRAMMABLE LOGIC       MAY, 2020         40_67_01       AND PANEL COMPONENTS       MAY, 2020         40_71_15       FLOW MEASUREMENT: MAGNETIC FLOW       MAY, 2020         FLOW MEASUREMENT: ROTAMETERS       MAY, 2020         40_71_43       (VARIABLE AREA FLOWMETERS)       MAY, 2020         40_71_79       FLOW MEASUREMENT: SWITCHES       MAY, 2020			· ·							
40_05_59         STEEL SLIDE GATES         MAY, 2020           40_05_62         PLUG VALVES         MAY, 2020           40_05_63         BALL VALVES         MAY, 2020           40_05_64         BUTTERFLY VALVES         MAY, 2020           40_05_65         01 GATE, GLOBE, AND ANGLE VALVES         MAY, 2020           40_05_65         24 CHECK VALVES         MAY, 2020           37 PRESSURE REDUCING AND PRESSURE         MAY, 2020           40_05_67         RELIEF VALVES         MAY, 2020           40_05_67         40 AUTOMATIC AIR AND VACUUM VALVES         MAY, 2020           COMMON WORK RESULTS FOR PROCESS         MAY, 2020           40_61_00         CONTROL AND INSTRUMENTATION SYSTEMS         MAY, 2020           40_61_15         CONTROL STRATEGIES         MAY, 2020           40_61_16         SPECIFIC CONTROL STRATEGIES         MAY, 2020           40_64_01         CONTROL SYSTEMS: PROGRAMMABLE LOGIC         MAY, 2020           40_67_01         AND PANEL COMPONENTS         MAY, 2020           40_71_15         FLOW MEASUREMENT: MAGNETIC FLOW         MAY, 2020           FLOW MEASUREMENT: ROTAMETERS         MAY, 2020           40_71_43         (VARIABLE AREA FLOWMETERS)         MAY, 2020	40_03_37		IVIA 1 , 2020							
40_05_62         PLUG VALVES         MAY, 2020           40_05_63         BALL VALVES         MAY, 2020           40_05_64         BUTTERFLY VALVES         MAY, 2020           40_05_65         01 GATE, GLOBE, AND ANGLE VALVES         MAY, 2020           40_05_65         24 CHECK VALVES         MAY, 2020           37 PRESSURE REDUCING AND PRESSURE         MAY, 2020           40_05_67         RELIEF VALVES         MAY, 2020           40_05_67         40 AUTOMATIC AIR AND VACUUM VALVES         MAY, 2020           40_61_00         COMMON WORK RESULTS FOR PROCESS         MAY, 2020           40_61_15         CONTROL AND INSTRUMENTATION SYSTEMS         MAY, 2020           40_61_15         CONTROL STRATEGIES         MAY, 2020           40_61_16         SPECIFIC CONTROL STRATEGIES         MAY, 2020           40_64_01         CONTROL SYSTEMS: PROGRAMMABLE LOGIC         MAY, 2020           40_67_01         AND PANEL COMPONENTS         MAY, 2020           40_71_15         FLOW MEASUREMENT: MAGNETIC FLOW         MAY, 2020           FLOW MEASUREMENT: ROTAMETERS         MAY, 2020           40_71_43         (VARIABLE AREA FLOWMETERS)         MAY, 2020           40_71_79         FLOW MEASUREMENT: SWITCHES         MAY, 2020	40 05 50		MAY 2020							
40_05_63         BALL VALVES         MAY, 2020           40_05_64         BUTTERFLY VALVES         MAY, 2020           40_05_65         01 GATE, GLOBE, AND ANGLE VALVES         MAY, 2020           40_05_65         24 CHECK VALVES         MAY, 2020           37 PRESSURE REDUCING AND PRESSURE         MAY, 2020           40_05_67         RELIEF VALVES         MAY, 2020           40_05_67         40 AUTOMATIC AIR AND VACUUM VALVES         MAY, 2020           COMMON WORK RESULTS FOR PROCESS         CONTROL AND INSTRUMENTATION SYSTEMS         MAY, 2020           40_61_00         CONTROL STRATEGIES         MAY, 2020           40_61_15         CONTROL STRATEGIES         MAY, 2020           40_61_16         SPECIFIC CONTROL STRATEGIES         MAY, 2020           40_64_01         CONTROL SYSTEMS: PROGRAMMABLE LOGIC         CONTROL SYSTEMS: PROGRAMMABLE LOGIC         MAY, 2020           40_67_01         AND PANEL COMPONENTS         MAY, 2020           40_71_15         FLOW MEASUREMENT: MAGNETIC FLOW         MAY, 2020           FLOW MEASUREMENT: ROTAMETERS         MAY, 2020           40_71_43         (VARIABLE AREA FLOWMETERS)         MAY, 2020           40_71_79         FLOW MEASUREMENT: SWITCHES         MAY, 2020										
40_05_64         BUTTERFLY VALVES         MAY, 2020           40_05_65         01 GATE, GLOBE, AND ANGLE VALVES         MAY, 2020           40_05_65         24 CHECK VALVES         MAY, 2020           37 PRESSURE REDUCING AND PRESSURE         MAY, 2020           40_05_67         RELIEF VALVES         MAY, 2020           40_05_67         40 AUTOMATIC AIR AND VACUUM VALVES         MAY, 2020           COMMON WORK RESULTS FOR PROCESS         MAY, 2020           40_61_00         CONTROL AND INSTRUMENTATION SYSTEMS         MAY, 2020           40_61_15         CONTROL STRATEGIES         MAY, 2020           40_61_16         SPECIFIC CONTROL STRATEGIES         MAY, 2020           CONTROL SYSTEMS: PROGRAMMABLE LOGIC         CONTROL SYSTEMS: PANELS, ENCLOSURES,         MAY, 2020           40_64_01         CONTROL SYSTEMS: PANELS, ENCLOSURES,         MAY, 2020           40_67_01         AND PANEL COMPONENTS         MAY, 2020           40_71_15         FLOW MEASUREMENT: MAGNETIC FLOW         MAY, 2020           FLOW MEASUREMENT: ROTAMETERS         MAY, 2020           40_71_43         (VARIABLE AREA FLOWMETERS)         MAY, 2020           40_71_79         FLOW MEASUREMENT: SWITCHES         MAY, 2020			i i							
40_05_65         01 GATE, GLOBE, AND ANGLE VALVES         MAY, 2020           40_05_65         24 CHECK VALVES         MAY, 2020           37 PRESSURE REDUCING AND PRESSURE         MAY, 2020           40_05_67         RELIEF VALVES         MAY, 2020           40_05_67         40 AUTOMATIC AIR AND VACUUM VALVES         MAY, 2020           COMMON WORK RESULTS FOR PROCESS         MAY, 2020           40_61_00         CONTROL AND INSTRUMENTATION SYSTEMS         MAY, 2020           40_61_15         CONTROL STRATEGIES         MAY, 2020           40_61_16         SPECIFIC CONTROL STRATEGIES         MAY, 2020           CONTROL SYSTEMS: PROGRAMMABLE LOGIC         CONTROL SYSTEMS: PROGRAMMABLE LOGIC         MAY, 2020           40_64_01         CONTROL SYSTEMS: PANELS, ENCLOSURES, AND PANEL COMPONENTS         MAY, 2020           40_67_01         AND PANEL COMPONENTS         MAY, 2020           40_71_15         FLOW MEASUREMENT: MAGNETIC FLOW         MAY, 2020           40_71_43         (VARIABLE AREA FLOWMETERS)         MAY, 2020           40_71_79         FLOW MEASUREMENT: SWITCHES         MAY, 2020			·							
40_05_65         24 CHECK VALVES         MAY, 2020           37 PRESSURE REDUCING AND PRESSURE         MAY, 2020           40_05_67         RELIEF VALVES         MAY, 2020           40_05_67         40 AUTOMATIC AIR AND VACUUM VALVES         MAY, 2020           COMMON WORK RESULTS FOR PROCESS         MAY, 2020           40_61_00         CONTROL AND INSTRUMENTATION SYSTEMS         MAY, 2020           40_61_15         CONTROL STRATEGIES         MAY, 2020           40_61_16         SPECIFIC CONTROL STRATEGIES         MAY, 2020           CONTROL SYSTEMS: PROGRAMMABLE LOGIC         CONTROLLERS         MAY, 2020           40_64_01         CONTROLLERS         MAY, 2020           40_67_01         AND PANEL COMPONENTS         MAY, 2020           40_71_15         FLOW MEASUREMENT: MAGNETIC FLOW         MAY, 2020           40_71_43         (VARIABLE AREA FLOWMETERS)         MAY, 2020           40_71_79         FLOW MEASUREMENT: SWITCHES         MAY, 2020			, , , , , , , , , , , , , , , , , , ,							
37 PRESSURE REDUCING AND PRESSURE 40_05_67 RELIEF VALVES MAY, 2020 40_05_67 40 AUTOMATIC AIR AND VACUUM VALVES MAY, 2020  COMMON WORK RESULTS FOR PROCESS 40_61_00 CONTROL AND INSTRUMENTATION SYSTEMS MAY, 2020 40_61_15 CONTROL STRATEGIES MAY, 2020 40_61_16 SPECIFIC CONTROL STRATEGIES MAY, 2020  CONTROL SYSTEMS: PROGRAMMABLE LOGIC 40_64_01 CONTROLLERS MAY, 2020  CONTROL SYSTEMS: PANELS, ENCLOSURES, 40_67_01 AND PANEL COMPONENTS MAY, 2020  40_71_15 FLOW MEASUREMENT: MAGNETIC FLOW MAY, 2020  FLOW MEASUREMENT: ROTAMETERS 40_71_43 (VARIABLE AREA FLOWMETERS) MAY, 2020  40_71_79 FLOW MEASUREMENT: SWITCHES MAY, 2020										
40_05_67         RELIEF VALVES         MAY, 2020           40_05_67         40 AUTOMATIC AIR AND VACUUM VALVES         MAY, 2020           COMMON WORK RESULTS FOR PROCESS         CONTROL AND INSTRUMENTATION SYSTEMS         MAY, 2020           40_61_00         CONTROL STRATEGIES         MAY, 2020           40_61_15         CONTROL STRATEGIES         MAY, 2020           40_61_16         SPECIFIC CONTROL STRATEGIES         MAY, 2020           CONTROL SYSTEMS: PROGRAMMABLE LOGIC         MAY, 2020           40_64_01         CONTROL SYSTEMS: PANELS, ENCLOSURES, AND PANEL COMPONENTS         MAY, 2020           40_67_01         AND PANEL COMPONENTS         MAY, 2020           40_71_15         FLOW MEASUREMENT: MAGNETIC FLOW         MAY, 2020           FLOW MEASUREMENT: ROTAMETERS         MAY, 2020           40_71_43         (VARIABLE AREA FLOWMETERS)         MAY, 2020           40_71_79         FLOW MEASUREMENT: SWITCHES         MAY, 2020	40_00_00		1017(1, 2020							
40_05_6740 AUTOMATIC AIR AND VACUUM VALVESMAY, 2020COMMON WORK RESULTS FOR PROCESS40_61_00CONTROL AND INSTRUMENTATION SYSTEMSMAY, 202040_61_15CONTROL STRATEGIESMAY, 202040_61_16SPECIFIC CONTROL STRATEGIESMAY, 2020CONTROL SYSTEMS: PROGRAMMABLE LOGIC CONTROLLERSMAY, 202040_64_01CONTROL SYSTEMS: PANELS, ENCLOSURES, AND PANEL COMPONENTSMAY, 202040_67_01AND PANEL COMPONENTSMAY, 202040_71_15FLOW MEASUREMENT: MAGNETIC FLOWMAY, 2020FLOW MEASUREMENT: ROTAMETERS (VARIABLE AREA FLOWMETERS)MAY, 202040_71_79FLOW MEASUREMENT: SWITCHESMAY, 2020	40 05 67		MAY 2020							
COMMON WORK RESULTS FOR PROCESS  40_61_00 CONTROL AND INSTRUMENTATION SYSTEMS MAY, 2020  40_61_15 CONTROL STRATEGIES MAY, 2020  40_61_16 SPECIFIC CONTROL STRATEGIES MAY, 2020  CONTROL SYSTEMS: PROGRAMMABLE LOGIC CONTROLLERS MAY, 2020  CONTROL SYSTEMS: PANELS, ENCLOSURES, AND PANEL COMPONENTS MAY, 2020  40_67_01 AND PANEL COMPONENTS MAY, 2020  FLOW MEASUREMENT: MAGNETIC FLOW MAY, 2020  FLOW MEASUREMENT: ROTAMETERS  40_71_43 (VARIABLE AREA FLOWMETERS) MAY, 2020  40_71_79 FLOW MEASUREMENT: SWITCHES MAY, 2020										
40_61_00CONTROL AND INSTRUMENTATION SYSTEMSMAY, 202040_61_15CONTROL STRATEGIESMAY, 202040_61_16SPECIFIC CONTROL STRATEGIESMAY, 2020CONTROL SYSTEMS: PROGRAMMABLE LOGICMAY, 202040_64_01CONTROLLERSMAY, 2020CONTROL SYSTEMS: PANELS, ENCLOSURES, 40_67_01MAY, 202040_71_15FLOW MEASUREMENT: MAGNETIC FLOWMAY, 2020FLOW MEASUREMENT: ROTAMETERS 40_71_43(VARIABLE AREA FLOWMETERS)MAY, 202040_71_79FLOW MEASUREMENT: SWITCHESMAY, 2020	10_00_07		1111 (11, 2020							
40_61_15CONTROL STRATEGIESMAY, 202040_61_16SPECIFIC CONTROL STRATEGIESMAY, 2020CONTROL SYSTEMS: PROGRAMMABLE LOGIC CONTROLLERSMAY, 202040_64_01CONTROL SYSTEMS: PANELS, ENCLOSURES, AND PANEL COMPONENTSMAY, 202040_67_01AND PANEL COMPONENTSMAY, 202040_71_15FLOW MEASUREMENT: MAGNETIC FLOW FLOW MEASUREMENT: ROTAMETERS (VARIABLE AREA FLOWMETERS)MAY, 202040_71_43(VARIABLE AREA FLOWMETERS)MAY, 202040_71_79FLOW MEASUREMENT: SWITCHESMAY, 2020	40 61 00		MAY 2020							
40_61_16 SPECIFIC CONTROL STRATEGIES MAY, 2020  CONTROL SYSTEMS: PROGRAMMABLE LOGIC CONTROLLERS MAY, 2020  CONTROL SYSTEMS: PANELS, ENCLOSURES, AND PANEL COMPONENTS MAY, 2020  40_71_15 FLOW MEASUREMENT: MAGNETIC FLOW MAY, 2020  FLOW MEASUREMENT: ROTAMETERS  (VARIABLE AREA FLOWMETERS) MAY, 2020  40_71_79 FLOW MEASUREMENT: SWITCHES MAY, 2020										
CONTROL SYSTEMS: PROGRAMMABLE LOGIC  40_64_01 CONTROLLERS MAY, 2020  CONTROL SYSTEMS: PANELS, ENCLOSURES,  40_67_01 AND PANEL COMPONENTS MAY, 2020  40_71_15 FLOW MEASUREMENT: MAGNETIC FLOW MAY, 2020  FLOW MEASUREMENT: ROTAMETERS  40_71_43 (VARIABLE AREA FLOWMETERS) MAY, 2020  40_71_79 FLOW MEASUREMENT: SWITCHES MAY, 2020			, , , , , , , , , , , , , , , , , , ,							
40_64_01         CONTROLLERS         MAY, 2020           CONTROL SYSTEMS: PANELS, ENCLOSURES,         MAY, 2020           40_67_01         AND PANEL COMPONENTS         MAY, 2020           40_71_15         FLOW MEASUREMENT: MAGNETIC FLOW         MAY, 2020           FLOW MEASUREMENT: ROTAMETERS         MAY, 2020           40_71_43         (VARIABLE AREA FLOWMETERS)         MAY, 2020           40_71_79         FLOW MEASUREMENT: SWITCHES         MAY, 2020	10_01_10		,							
CONTROL SYSTEMS: PANELS, ENCLOSURES, AND PANEL COMPONENTS MAY, 2020  40_71_15 FLOW MEASUREMENT: MAGNETIC FLOW FLOW MEASUREMENT: ROTAMETERS (VARIABLE AREA FLOWMETERS) MAY, 2020  40_71_79 FLOW MEASUREMENT: SWITCHES MAY, 2020	40 64 01		MAY, 2020							
40_67_01AND PANEL COMPONENTSMAY, 202040_71_15FLOW MEASUREMENT: MAGNETIC FLOWMAY, 2020FLOW MEASUREMENT: ROTAMETERS40_71_43(VARIABLE AREA FLOWMETERS)MAY, 202040_71_79FLOW MEASUREMENT: SWITCHESMAY, 2020			- , = <b>- 2 - 3</b>							
40_71_15FLOW MEASUREMENT: MAGNETIC FLOWMAY, 2020FLOW MEASUREMENT: ROTAMETERS40_71_43(VARIABLE AREA FLOWMETERS)MAY, 202040_71_79FLOW MEASUREMENT: SWITCHESMAY, 2020	40 67 01		MAY. 2020							
FLOW MEASUREMENT: ROTAMETERS 40_71_43 (VARIABLE AREA FLOWMETERS) MAY, 2020 40_71_79 FLOW MEASUREMENT: SWITCHES MAY, 2020										
40_71_43       (VARIABLE AREA FLOWMETERS)       MAY, 2020         40_71_79       FLOW MEASUREMENT: SWITCHES       MAY, 2020			-, ====							
40_71_79 FLOW MEASUREMENT: SWITCHES MAY, 2020	40 71 43		MAY, 2020							
			i i							







Contract # 178-0407-NC (SS)

40_73_13	PRESSURE/VACUUM MEASUREMENT: GAUGES	MAY, 2020
	PRESSURE/VACUUM MEASUREMENT:	
40_73_36	SWITCHES	MAY, 2020
	PRESSURE/VACUUM MEASUREMENT:	
40_73_63	DIAPHRAGM AND ANNULAR SEALS	MAY, 2020
	PRESSURE/VACUUM MEASUREMENT:	
40_73_64	INSTRUMENT VALVES	MAY, 2020
40_75_23	ANALYZERS: RESIDUAL CHLORINE	MAY, 2020
40_75_53	ANALYZERS: TURBIDITY	MAY, 2020
	COMMISSIONING FOR INSTRUMENTATION AND	
40_80_01	CONTROLS	MAY, 2020
DIVISIO	N 41 - MATERIAL PROCESSING AND HANDLING EC	QUIPMENT
41_22_17	DAVIT CRANES	MAY, 2020
DIVISION	I 43 - PROCESS GAS AND LIQUID HANDLING, PUR	IFICATION,
	AND STORAGE EQUIPMENT	1
	20 HORIZONTAL MAGNETIC DRIVE	
43_23_40	CENTRIFUGAL PUMPS	MAY, 2020
40.05.00	15 SUBMERSIBLE CHEMICAL LIQUID SUMP	1441/ 0000
43_25_00	PUMPS	MAY, 2020
43_33_20	01 CHEMICAL FEED PUMPS	MAY, 2020
10 11 10	FIBERGLASS REINFORCED PLASTIC	
43_41_46	ABOVEGROUND STORAGE TANKS	MAY, 2020
_		
D	IVISION 46 - WATER AND WASTEWATER EQUIPME	ENT
	COMMON WORK RESULTS FOR MECHANICAL	
46_05_10	EQUIPMENT	MAY, 2020
46_05_11	EQUIPMENT IDENTIFICATION	MAY, 2020
46_05_94	MECHANICAL EQUIPMENT TESTING	MAY, 2020
46_41_25	SUBMERSIBLE MIXERS: HIGH-SPEED	MAY, 2020
46 61 42	CLOTH MEDIA TRAVELING BRIDGE FILTERS	MAY, 2020

	GENERAL DRAWINGS - (G)						
1 01G01	1 01G01 COVER SHEET, LOCATION, AND VICINITY MAP						
2 01G02	SHEET INDEX, CODE AND CLASSIFICATION	MAY, 2020					
3 01G03	LEGEND, ABBREVIATIONS, AND SYMBOLS	MAY, 2020					
4 01G04	DESIGN CRITERIA	MAY, 2020					
5 01G05	PROCESS FLOW SCHEMATIC	MAY, 2020					
6 01G06	FILTER HYDRAULIC PROFILE	MAY, 2020					
	SITE SURVEY, CONSTRUCTION STAGING AND						
7 01G07	SITE ACCESS PLAN	MAY, 2020					
	DEMOLITION - (D)						
9 08D01	TERTIARY FILTERS - DEMOLITION PLAN	MAY, 2020					
	TERTIARY FILTERS - DEMOLITION SECTIONS						
10 08D02	AND DETAILS	MAY, 2020					
	EXISTING GAS CHLORINE BLDG- DEMOLITION						
12 09D01	PLAN	MAY, 2020					







Contract # 178-0407-NC (SS)

	CIVIL/SITE DRAWINGS - (C)	
15 03C01	CIVIL - LEGEND, ABBREVIATIONS, SYMBOLS AND GENERAL NOTES	MAY, 2020
16 03C02	PAVING AND GRADING PLAN - NEW DISINFECTION FACILITIES AREA	MAY, 2020
17 03C03	YARD PIPING PLAN 1 - FILTER AND DISINFECTION AREA	MAY, 2020
18 03C04	YARD PIPING PLAN 2 - REJECT POND AREA	MAY, 2020
19 99C01	TYPICAL CIVIL DETAILS	MAY, 2020
	STRUCTURAL DRAWINGS - (S)	
20 01S01	STRUCTURAL - GENERAL NOTES	MAY, 2020
21 01S02	STRUCTURAL - PILE SCHEDULE	MAY, 2020
22 08S01	TERTIARY FILTERS BOTTOM PLAN	MAY, 2020
23 08S02	TERTIARY FILTERS TOP PLAN	MAY, 2020
24 08S03	TERTIARY FILTERS ROOF FRAMING PLAN	MAY, 2020
25 08S04	TERTIARY FILTERS SECTIONS AND DETAILS I	MAY, 2020
26 08S05	TERTIARY FILTERS SECTIONS AND DETAILS II	MAY, 2020
27 08S06	TERTIARY FILTERS SECTIONS AND DETAILS III	MAY, 2020
27 00300	TENTIANT FILTENS SECTIONS AND DETAILS III	WA1, 2020
28 08S07	TERTIARY FILTERS SECTIONS AND DETAILS IV	MAY, 2020
29 09S01	DISINFECTION FACILITIES- FOUNDATION PLAN	MAY, 2020
30 09\$02	DISINFECTION FACILITIES- FLOOR PLAN	MAY, 2020
31 09S03	DISINFECTION FACILITIES- ROOF FRAMING PLAN	MAY, 2020
32 09S04	DISINFECTION FACILITIES- SECTION AND DETAILS I	MAY, 2020
02 00001	DISINFECTION FACILITIES- SECTION AND	1417(1, 2020
33 09S05	DETAILS II	MAY, 2020
36 99A01	TYPICAL ARCHITECTURAL DETAILS I	MAY, 2020
37 99A02	TYPICAL ARCHITECTURAL DETAILS II	MAY, 2020
38 99S01	TYPICAL STRUCTURAL DETAILS I	MAY, 2020
39 99S02	TYPICAL STRUCTURAL DETAILS II	MAY, 2020
40 99S03	TYPICAL STRUCTURAL DETAILS III	MAY, 2020
40 33003	THE TONE OF TOTAL BETALLO III	101/(1, 2020
	PROCESS MECHANICAL DRAWINGS - (M)	I .
	MECHANICAL - LEGEND, ABBREVIATIONS AND	
42 01M01	SYMBOLS	MAY, 2020
43 08M01	TERTIARY FILTERS - PLAN	MAY, 2020
44 08M02	TERTIARY FILTERS - SECTION AND DETAILS I	MAY, 2020
45 08M03	TERTIARY FILTERS - SECTION AND DETAILS II	MAY, 2020
46 08M04	TERTIARY FILTERS - SECTION AND DETAILS III	MAY, 2020
48 09M01	DISINFECTION FACILITIES- PLAN	MAY, 2020
49 09M02	DISINFECTION FACILITIES- SECTION AND DETAILS I	MAY, 2020
50 09M03	DISINFECTION FACILITIES- SECTION AND DETAILS II	MAY, 2020
51 09M04	DISINFECTION FACILITIES- SECTION AND DETAILS III	MAY, 2020
0. 00.710 1	_ = = ·· ··== ···	, _ 525







Contract # 178-0407-NC (SS)

	T	
52 09M05	DISINFECTION FACILITIES- TANK SCHEDULE	MAY, 2020
	CHLORINE CONTACT CHAMBER - PLAN AND	
53 09M06	SECTION	MAY, 2020
56 99M01	TYPICAL MECHANICAL DETAILS I	MAY, 2020
57 99M02	TYPICAL MECHANICAL DETAILS II	MAY, 2020
58 99M03	TYPICAL MECHANICAL DETAILS III	MAY, 2020
59 99M04	TYPICAL MECHANICAL DETAILS IV	MAY, 2020
	ELECTRICAL DRAWINGS - (E)	
60 01E01	ELECTRICAL LEGEND AND SYMBOLS	MAY, 2020
61 01E02	ELECTRICAL LEGEND AND ABBREVIATIONS	MAY, 2020
62 01E03	PARTIAL WRF ELECTRICAL SITE PLAN	MAY, 2020
	ELECTRICAL DUCTBANK SECTIONS, LIGHTING	
63 01E04	AND PULL BOX SCHEDULE	MAY, 2020
64 02E01	PANEL SCHEDULES	MAY, 2020
65 02E02	ONE LINE DIAGRAM	MAY, 2020
66 02E03	EXISTING MCC WEST POWER PLAN	MAY, 2020
	TERTIARY FILTERS CONTROL PANELS	
68 08E01	DETAILS	MAY, 2020
69 08E02	TERTIARY FILTERS - AREA POWER PLAN	MAY, 2020
70 08E03	TERTIARY FILTERS - LIGHTING PLAN	MAY, 2020
	TERTIARY FILTERS - LIGHTING AND	
71 08E04	GROUNDING PLAN	MAY, 2020
	DISINFECTION FACILITIES-CONTROL AND	
73 09E01	POWER PLAN	MAY, 2020
74 09E02	DISINFECTION FACILITIES-LIGHTING PLAN	MAY, 2020
	DISINFECTION FACILITIES-LIGHTING AND	
75 09E03	GROUNDING PLAN	MAY, 2020
76 09E04	DISINFECTION FACILITIES-SECTIONS	MAY, 2020
79 99E01	TYPICAL ELECTRICAL DETAILS I	MAY, 2020
80 99E02	TYPICAL ELECTRICAL DETAILS II	MAY, 2020
81 99E03	TYPICAL ELECTRICAL DETAILS III	MAY, 2020
82 99E04	TYPICAL ELECTRICAL DETAILS IV	MAY, 2020
83 99E05	TYPICAL ELECTRICAL DETAILS V	MAY, 2020
84 99E06	TYPICAL ELECTRICAL DETAILS VI	MAY, 2020
85 99E07	TYPICAL ELECTRICAL DETAILS VII	MAY, 2020
86 99E08	TYPICAL ELECTRICAL DETAILS VIII	MAY, 2020
87 99E09	TYPICAL ELECTRICAL DETAILS IX	MAY, 2020
88 100E0	1 CONDUIT SCHEDULE I	MAY, 2020
89 100E0	2 CONDUIT SCHEDULE II	MAY, 2020
		,
ll ll	NSTRUMENTATION AND CONTROLS DRAWINGS -	(N)
	INSTRUMENTATION - LEGEND,	
90 01N01	ABBREVIATIONS I	MAY, 2020
	INSTRUMENTATION - LEGEND,	
91 01N02	ABBREVIATIONS II	MAY, 2020
92 01N03	NETWORK DIAGRAM	MAY, 2020
94 08N01	TERTIARY FILTER NO. 1 - P&ID	MAY, 2020
95 08N02	TERTIARY FILTER NO. 2 - P&ID	MAY, 2020
96 08N03	TERTIARY FILTER NO. 3 - P&ID	MAY, 2020
	•	







Contract # 178-0407-NC (SS)

## Attachment #1 - List of Drawings and Specifications

97 09N01	DISINFECTION STORAGE TANKS - P&ID	MAY, 2020
98 09N02	DISINFECTION LOOP SYSTEM - P&ID	MAY, 2020
99 09N03	DISINFECTION METERING PUMPS - P&ID I	MAY, 2020
100 09N0	4 DISINFECTION METERING PUMPS - P&ID II	MAY, 2020
101 09N0	5 CHLORINE CONTACT CHAMBERS - P&ID	MAY, 2020

The design services required hereunder were performed in accordance with the prevailing engineering standard of care by exercising the skill and ability ordinarily required of engineers performing the same or similar services and circumstances in the State of Florida.

Job: Design Build Services - Dunn WRF Filtration & Disenfection Improvments - Phase 2

Contract No: 178-0407-NC(SS)

APPLICATION NUMBER:
APPLICATION DATE:
PERIOD TO:

Page 1 of 2 Pages

Proceedings	A	В					С			D		E	F	G		Н	I
Second Column	ITEM	DESCRIPTION OF MODE		LIMIT			SCHEDITIED	TOTAL	TOTAL		OHANTITY	COMPLETED			o <sub>4</sub>	RALANCE	RETAINIAGE
1930   Posterior & Recombined   1,00   3   5   1,000   1,000   1   1,000   1   1,000   1   1,000   1   1,000   1   1,000   1   1,000   1   1,000   1   1,000   1   1,000   1   1,000   1,000   1   1,000   1   1,000   1   1,000   1   1,000   1   1,000   1   1,000   1   1,000   1   1,000   1   1,000   1   1,000   1,000   1   1,000   1   1,000   1   1,000   1   1,000   1   1,000   1   1,000   1   1,000   1   1,000   1   1,000   1   1,000   1,000   1   1,000   1   1,000   1   1,000   1   1,000   1   1,000   1   1,000   1   1,000   1   1,000   1   1,000   1   1,000   1		DESCRIPTION OF WORK	QTY	OF				QUANTITIY	QUANTITIY COMPLETED	COMPLETED (D +E FROM	COMPLETED THIS	THIS	STORED (NOT IN	AND STORED TO DATE		TO FINISH	
		PHASE 1A - MOBILIZATION															
Second Control Short (1997)   1.50				+													0.0
			_		\$											•	0.0
		,			\$											•	0.0
The		•	_														0.0
Description		5		+	<del>                                     </del>												0.0
Second Institution   1,00				+											<del>                                     </del>	•	0.0
1906   September   100   15   111,950   15   111,	1080		1.00	LS			•					0.00	0.00	0.00	0.00%		0.0
1906   September   100   15   111,950   15   111,		-					•										
	1100	PHASE 1B - DESIGN AND PERMITTING															
NAME - REPORT PROPERTY   NAME - PROPERTY   NAM	1110	100% Construction Documents	1.00	LS LS	\$	111,365.00	111,365.00									111,365.00	
STECHN   10   15   5   5,000.00   10   10   15   5   5,000.00   10   10   10   10   10   10   1	1120	Engineering, Permitting, and Inspection Services During Construction	1.00	LS LS	\$	177,254.00	177,254.00			0.00		0.00	0.00	0.00	0.00%	177,254.00	0.0
STECHN   10   15   5   5,000.00   10   10   15   5   5,000.00   10   10   10   10   10   10   1																	
Pathology																	
2002   Clep Tives 9 (Time largh   100   5.5   4,000,001   2,000   2,000   0.0			1.55		ļ.,	F 000 00						2.55	2.25		0.000	- aaa	
Demo Filhers					\$		·										0.0
			_		т												0.0
Presume Warhsing				+	-												0.0
Special   100   Special   10					Ś											·	0.0
2070   Carch Sean Retaulet		,		+	Ś											•	0.0
Secontario on West side	2070	Catch Basin Rebuild	1.00	) LS	\$	9,299.00	•					0.00	0.00	0.00	0.00%	9,299.00	0.0
100   100	2080	Topsoil Placement	1.00	LS	\$	7,502.00	7,502.00			0.00		0.00	0.00	0.00	0.00%	7,502.00	0.0
STRUCTURAL	2090	Excavation on West Side	1.00	LS	\$	18,577.00	18,577.00			0.00		0.00	0.00	0.00	0.00%	18,577.00	0.0
2210   Concrete @ Filter Basin   1.00   1.5   5   310,000.00   5   310,000.00   0.00	2100		1.00	LS	\$	21,761.00	21,761.00			0.00		0.00	0.00	0.00	0.00%	21,761.00	0.0
Property					1												
MITALS			_														0.0
1713   Aluminam Graffing, Stairs, Handrail   1.00   1.5   5   11,798.00   5   131,798.00   0.00		· · · · · · · · · · · · · · · · · · ·	1.00	LS	ې	61,403.00	01,403.00			0.00		0.00	0.00	0.00	0.00%	61,403.00	0.0
NAMES   STATE   STAT			1.00	) LS	Ś	131.298.00	131.298.00			0.00		0.00	0.00	0.00	0.00%	131.298.00	0.0
2140   Interior Fifter Coatings		5 5 5 5 5 5 5 5 5 5 5 5 5 5 5 5 5 5 5 5	1.00		Ť	101)230.00 4	101/230.00			0.00		0.00	0.00	0.00	0.00%	101/150.00	0.0
COUPMENT			1.00	LS	\$	254,316.00	254,316.00			0.00		0.00	0.00	0.00	0.00%	254,316.00	0.0
110	2150	External Surface Rehab @ Cutoff	1.00	LS	\$	5,084.00	5,084.00			0.00		0.00	0.00	0.00	0.00%	5,084.00	0.0
2170   Aquadamond Filters   1.00   LS   S   3,014,925.00   S   3,014,925.00   S   3,014,925.00   S   S   S   S   S   S   S   S   S		<u>EQUIPMENT</u>															
SPECIAL CONSTRUCTION																	
2190   Canopy   1.00   LS   \$ 215,071.00   \$ 215,071.00   \$ 0.00   0.0		'	1.00	LS LS	\$ 3	3,014,925.00	3,014,925.00			0.00		0.00	0.00	0.00	0.00%	3,014,925.00	0.0
FRP Shed for Instrument Analyzer			1.00	1 1 0	ć	215 071 00 6	215 071 00			0.00		0.00	0.00	0.00	0.000/	215 071 00	0.0
		.,	_														0.0
2200   Install Backwash Pipe Under Filters		·	1.00		+ -	10,000.00				0.00		0.00	0.00	0.00	0.0070	+0,033.00	0.00
Install Backwash Pipe Run			1.00	LS	\$	19,261.00	19,261.00			0.00		0.00	0.00	0.00	0.00%	19,261.00	0.0
Backwash Line Tie Into Existing Drain   1.00   LS   \$ 3,368.00   \$ 3,368.00   0.00					\$					0.00							
Testing Backwash & Drain Lines   1.00   LS   S   9,516.00   S   9,516.00   S   9,516.00   C   C   C   C   C   C   C   C   C		Backwash Line Tie Into Existing Drain			\$	3,368.00	3,368.00			0.00							
2250   Install Resuse Line & Hose Bibs   1.00   LS   \$ 42,910.00   \$ 42,910.00   \$ 42,910.00   \$ 0.00   0		·	_		\$												
Relocate Existing Turbidity Analyzer					\$												
Relocate Filter Chemscan Sample Pump   1.00   LS   \$ 3,039.00   \$ 3,039.00   0.00																	
2280       Re Install RW Line to Sample Pump       1.00       LS       \$ 3,568.00       \$ 3,568.00       0.00       0.00       0.00       0.00       0.00       0.00       3,568.00       0         2290       Relocate Davit Crane & Base       1.00       LS       \$ 2,774.00       \$ 2,774.00       0.0		, ,															
2290       Relocate Davit Crane & Base       1.00       LS       \$ 2,774.00       \$ 2,774.00       0.		· ·							+							·	
2300   Mechanical Expendables   1.00   LS   \$ 6,548.00   \$ 6,548.00   \$ 6,548.00   \$ 0.00   0.00																	
3000   PHASE 3 - DISINFECTION IMPROVEMENTS																	
SITE CIVIL         SUBSTRUCT         <	2500		1.00		1	3,3 10.00	. 0,540.00			0.00	+	0.00	0.00	0.00	0.0070	5,540.00	0.00
SITE CIVIL         SUBSTRUCT         <	3000	PHASE 3 - DISINFECTION IMPROVEMENTS															
3010         Clear Trees @ Disinfection Bldg         1.00         LS         \$ 5,296.00         \$ 5,296.00         0.00         0.00         0.00         0.00         0.00         0.00         5,296.00         0.00           3020         Sedimentation Control         1.00         LS         \$ 21,450.00         \$ 21,450.00         0.00         0.00         0.00         0.00         0.00         21,450.00         0.00         0.00         0.00         0.00         78,000.00         0.00         78,000.00         0.00         78,000.00         0.00         0.00         0.00         0.00         0.00         78,000.00         0.00																	
3030 Onsite Disinfection Line 1.00 LS \$ 78,000.00 \$ 78,000.00 0.00 0.00 0.00 0.00 0.00 78,000.00 0			1.00	LS	\$	5,296.00	5,296.00			0.00		0.00	0.00	0.00	0.00%	5,296.00	
			1.00	LS	\$							0.00					
3040 Offsite Disinfection Line 1.00 LS \$ 70,285.00 \$ 70,285.00 0.00 0.00 0.00 0.00 0.00 70,285.00 (																	
	3040	Offsite Disinfection Line	1.00	LS LS	\$	70,285.00	70,285.00			0.00		0.00	0.00	0.00	0.00%	70,285.00	0.0

3050	Chlorine Connections to Existing	1.00	LS	\$ 12,563.00 \$	12,563.00			0.00	0.00	0.00	0.00	0.00%	12,563.00	0.00
3060	Testing of Disinfection Lines	1.00		\$ 5,113.00 \$	7,503.00 5,113.00	ment #2 Phase II	\$chedule of Values	0.00	0.00	0.00	0.00	0.00%	5,113.00	0.00
3070	Potable Waterline	1.00		\$ 17,380.00 \$	17,380.00			0.00	0.00	0.00	0.00	0.00%	17,380.00	0.00
3080	4" Drain from FRP Shed	1.00		\$ 21,244.00 \$	21,244.00			0.00	0.00	0.00	0.00	0.00%	21,244.00	0.00
3090	Piping to new FRP Shed	1.00		\$ 24,239.00 \$	24,239.00			0.00	0.00	0.00	0.00	0.00%	24,239.00	0.00
3100	Temporary Pipe Base	1.00		\$ 12,977.00 \$	12,977.00			0.00	0.00	0.00	0.00	0.00%	12,977.00	0.00
3110	Soil Excavation	1.00		\$ 20,470.00 \$	20,470.00			0.00	0.00	0.00	0.00	0.00%	20,470.00	0.00
3120	Backfill	1.00		\$ 20,470.00 \$	1,117.00			0.00	0.00	0.00	0.00	0.00%	1,117.00	0.00
3130	Asphalt Paving	1.00		\$ 1,117.00 \$	118,082.00			0.00	0.00	0.00	0.00	0.00%	118,082.00	0.00
3130	STRUCTURAL	1.00	L3	3 110,002.00 3	110,002.00			0.00	0.00	0.00	0.00	0.00%	118,082.00	0.00
3140	New Disinfection SOG, Walls, and Pads	1.00	LS	\$ 322,613.00 \$	322,613.00			0.00	0.00	0.00	0.00	0.00%	322,613.00	0.00
3150	Precast Structures	1.00		\$ 322,613.00 \$ \$ 27,059.00 \$	27,059.00			0.00	0.00	0.00	0.00	0.00%	27,059.00	0.00
3130	METALS	1.00	L3	\$ 27,039.00 \$	27,039.00			0.00	0.00	0.00	0.00	0.00%	27,039.00	0.00
3160	FRP Platform & Stairs	1.00	LS	\$ 55,488.00 \$	55,488.00			0.00	0.00	0.00	0.00	0.00%	55,488.00	0.00
3170	Bollards	1.00		\$ 33,488.00 \$	12,421.00			0.00	0.00	0.00	0.00	0.00%	12,421.00	0.00
3170	FINISHES	1.00	LS	\$ 12,421.00 \$	12,421.00			0.00	0.00	0.00	0.00	0.00%	12,421.00	0.00
3180	Disinfection Bldg Coatings	1.00	LS	\$ 70,000.00 \$	70,000.00			0.00	0.00	0.00	0.00	0.00%	70,000.00	0.00
3100		1.00	LS	\$ 70,000.00 \$	70,000.00			0.00	0.00	0.00	0.00	0.00%	70,000.00	0.00
3190	EQUIPMENT  Bulk Storage Tanks	1.00	1.0	¢ 212.401.00 ¢	212,401.00			0.00	0.00	0.00	0.00	0.00%	212,401.00	0.00
3200	Bulk Storage Tanks  Pocificulation Pumps	1.00		\$ 212,401.00 \$ \$ 34,065.00 \$	34,065.00			0.00	0.00	0.00	0.00	0.00%	34,065.00	0.00
	Recirculation Pumps Chamical Decing Skids			1 1									· · · · · · · · · · · · · · · · · · ·	
3210 3220	Chemical Dosing Skids Sump Pump	1.00		\$ 126,700.00 \$ \$ 2,613.00 \$	126,700.00 2,613.00			0.00	0.00	0.00	0.00	0.00%	126,700.00 2,613.00	0.00
3220	• •	1.00	LS	\$ 2,013.UU \$	2,013.00		+	0.00	0.00	0.00	0.00	0.00%	2,013.00	0.00
3230	SPECIAL CONSTRUCTION  Pro Engineered Metal Canony	1.00	10	\$ 52,562.00 \$	52,562.00			0.00	0.00	0.00	0.00	0.00%	52,562.00	0.00
3230	Pre-Engineered Metal Canopy	1.00	LS	φ 52,562.UU \$	52,562.00			0.00	0.00	0.00	0.00	0.00%	52,562.00	0.00
2240	MECHANICAL Piping Materials	1.00	10	\$ 166,303.00 \$	166,303.00			0.00	0.00	0.00	0.00	0.00%	166,303.00	0.00
3240 3250	Washdown Stations & Bird System	1.00	LS LS	\$ 166,303.00 \$ \$ 13,236.00 \$	13,236.00			0.00	0.00	0.00	0.00	0.00%	13,236.00	0.00
3260	Install Disenfection Building Piping	1.00		\$ 13,236.00 \$	41,732.00			0.00		0.00	0.00	0.00%	41,732.00	0.00
	<u> </u>			1 1					0.00	0.00	0.00	0.00%		0.00
3270	Offsite Pump Skid Piping	1.00	LS	\$ 7,810.00 \$	7,810.00			0.00	0.00	0.00	0.00	0.00%	7,810.00	0.00
4000	DUACE A FLECTRICAL													
	PHASE 4 - ELECTRICAL	1.00	1.0	A 264.040.00 A	264.040.00			0.00	2.22	0.00	0.00	0.000/	264.040.00	0.00
4010	Install Ductbanks and Manholes	1.00		\$ 264,819.00 \$	264,819.00			0.00	0.00	0.00	0.00	0.00%	264,819.00	0.00
4020	Filtration Electrical Distribution Panels	1.00		\$ 116,520.00 \$	116,520.00			0.00	0.00	0.00	0.00	0.00%	116,520.00	0.00
4030	Filtration Electrical Rough In	1.00		\$ 79,445.00 \$	79,445.00				0.00	0.00	0.00		79,445.00	0.00
4040	Filtration Grounding Grid	1.00		\$ 47,667.00 \$ \$ 105.927.00 \$	47,667.00			0.00	0.00	0.00	0.00	0.00%	47,667.00	0.00
4050 4060	Filtration Wiring & Terminations	1.00			105,927.00			0.00	0.00	0.00	0.00	0.00%	105,927.00 52,963.00	0.00
	Filtration Lighting	1.00		\$ 52,963.00 \$	52,963.00			0.00	0.00	0.00				
4070 4080	Disinfection Electrical Distribution Panels	1.00		\$ 79,445.00 \$	79,445.00 68,852.00			0.00	0.00	0.00	0.00	0.00%	79,445.00 68,852.00	0.00
4090	Disinfection Electrical Rough In	1.00		\$ 68,852.00 \$ \$ 37,074.00 \$	37,074.00			0.00	0.00	0.00	0.00	0.00%	37,074.00	0.00
4100	Disinfection Grounding Grid							0.00	0.00	0.00	0.00	0.00%	84,742.00	0.00
4110	Disinfection Wiring & Terminations	1.00		\$ 84,742.00 \$ \$ 47,667.00 \$	84,742.00 47,667.00			0.00	0.00	0.00	0.00	0.00%	47,667.00	0.00
4110	Disinfection Lighting	1.00	LS	1 1	28,329.00			0.00	0.00	0.00	0.00	0.00%		0.00
4120	Electrical Startup & Testing	1.00	LS	\$ 28,329.00 \$	28,329.00			0.00	0.00	0.00	0.00	0.00%	28,329.00	0.00
5000	PHASE 5 - INSTRUMENTATION & CONTROLS													
5010	Furnish New PLCs	1.00	LS	\$ 105,927.00 \$	105,927.00		-	0.00	0.00	0.00	0.00	0.00%	105,927.00	0.00
5020	New Turbidity Panel	1.00		\$ 103,927.00 \$	47,667.00		-	0.00	0.00	0.00	0.00	0.00%	47,667.00	0.00
5020	New Field Instruments & Analyzers	1.00		\$ 47,667.00 \$	86,025.00		-	0.00	0.00	0.00	0.00	0.00%	86,025.00	0.00
5030	Fiber Optic Supply & Testing	1.00		\$ 86,025.00 \$	13,240.00		+	0.00	0.00	0.00	0.00	0.00%	13,240.00	0.00
5050	Startup & Testing	1.00		\$ 13,240.00 \$	42,371.00		-	0.00	0.00	0.00	0.00	0.00%	42,371.00	0.00
3030	Startup & Testing	1.00	LJ	γ 42,371.00 Ş	72,3/1.00		<del> </del>	0.00	0.00	0.00	0.00	0.00%	42,3/1.00	0.00
	CONTINEGENCIES / ALLOWANCES													
	Project Permits and Fees Allowance	1.00	C^	\$ 25,000.00 \$	25,000.00			0.00	0.00	0.00	0.00	0.00%	25,000.00	0.00
A1 A2		1.00		\$ 25,000.00 \$ \$ 15,000.00 \$	15,000.00		+	0.00	0.00	0.00	0.00	0.00%	15,000.00	0.00
	Landscaping and Irrigation Allowance Structural Repairs Allowance	1.00			153,000.00		+	0.00	0.00	0.00	0.00	0.00%	153,000.00	0.00
A3 A4	Unforseen Conditions Allowance	1.00		\$ 153,000.00 \$ \$ 200,000.00 \$	200,000.00		+	0.00	0.00	0.00	0.00	0.00%	200,000.00	0.00
A4 A5	General Conditions Extension Allowance	1.00		\$ 200,000.00 \$	80,000.00		+	0.00	0.00	0.00	0.00	0.00%	80,000.00	0.00
A5 A6	Mixers at CCC Allowance	1.00		\$ 80,000.00 \$	145,250.00		+	0.00	0.00	0.00	0.00	0.00%	145,250.00	0.00
A6 A7	Deep Foundation Support System Allowance	1.00		\$ 145,250.00 \$	220,000.00		+	0.00	0.00	0.00	0.00	0.00%	220,000.00	0.00
A7 A8	Owner Contingency	1.00		\$ 220,000.00 \$	200,000.00		+	0.00	0.00	0.00	0.00	0.00%	200,000.00	0.00
A8 A9	Design Builder Contingency	1.00		\$ 200,000.00 \$	450,000.00			0.00	0.00	0.00	0.00	0.00%	450,000.00	0.00
AS	Design bullet contingency	1.00	L3	\$ 450,000.00 \$	430,000.00		+	0.00	0.00	0.00	0.00	0.00%	430,000.00	0.00
							<del>                                     </del>			<u> </u>				
								<u> </u>						
							+			1			44.604.76	
I	TOTALS			\$	11,921,504.00		\$	-	\$ -	\$	-	0.00% \$	11,921,504.00	-







Contract # 178-0407-NC (SS)

#### Attachment #3 - Clarifications & Exclusions

#### **GENERAL NOTES**

- The pricing for the Lump Sum Proposal is based on 90 percent Specification and 70 percent drawings dated May 2020. Any additional scope and/or work added to the design subsequent to this design phase and/or required from Permit Review or other Authorities have Jurisdiction (AHJ) shall be funded by the Owner Contingency.
- 2. Removal of hazardous materials encountered during the work and not identified by the Contract Documents shall be reimbursed through the Owner Contingency. In the event suspected Asbestos Containing Materials (ACM's) or other hazardous materials are encountered, work in the area(s) will be halted until the Owner's testing agency samples and confirms the presence/absence of ACM's/hazardous materials. If ACM's/hazardous materials are present, it shall be the Owner's responsibility to remove any ACM's and/or hazardous materials and retest.
- 3. Application, review, and impact fees for permitting will be paid through the "Permit Allowance" which has been included as part of this Lump Sum proposal. These are assumed to be FDEP Construction Dewatering Permit, Pinellas County Building Permit and FDEP form 62-620.910(2) Notification of Construction Completion.
- 4. Based on our construction sequencing the Owner is responsible for operation of the existing/new process equipment as it is placed into service.
- 5. PCL's phased construction sequence requires multiple warranties start dates to apply as equipment is placed into service and the County has beneficial use. It is assumed that beneficial use occurs after the manufacturers testing is completed, functional checkout has been signed off by the owner, and the equipment is used to process and treat plant flow.
- 6. It is assumed that the existing filter basin is structurally sound and free of leakage.
- 7. All work associated with the Plant Drain Pump Station, the associated piping, and the Screening channel is excluded from this model per Owner's direction during design workshop dated 1/28/2020.
- 8. Billable rates for labor and equipment shown in tab 5 will be applicable for allowance, contingency and change order work.
- 9. PCL assumes the LD's specified also apply to final completion.
- 10. If construction is suspended by Owner, the Design Builder assumes we will be compensated for all work in progress.







Contract # 178-0407-NC (SS)

#### Attachment #3 - Clarifications & Exclusions

#### **GENERAL REQUIREMENTS**

- 11. The work is phased to commence with the rehabilitation of existing Filter 4, followed by existing Filters 2 and 3 concurrently. It is assumed that existing Filter 2 and existing Filter 3 can be taken out of service concurrently, relying on new Filter 1 (previously named existing Filter 4) and existing Filter 1 to handle plant flow and maintain compliance with all treatment permits.
- 12. Assumes utilities (Power, Water, Sewer) use and fees for temporary facilities, equipment testing, startup and commissioning are to be supplied by Owner.
- 13. Existing flow isolation gates and valves are assumed to be in normal operation condition and can be used to isolate flows.
- 14. Assume one tank fill for each of the Sodium Hypochlorite bulk tanks prior startup and testing. Any additional chemical fills are by Owner.

#### **SITEWORK**

- 15. Assumes abandoning and capping in place all underground utilities that are no longer used.
- 16. Includes the asphalt restoration and in-kind replacement of the road to the offsite HS distribution station to the width of our trench. Ductbank runs will be restored to trench widths. County standard details apply for asphalt restoration.
- 17. Assumes that the Design Builder will coordinate with the Owner's existing chlorine gas supplier for the purging and abandoning of existing chlorine gas lines and equipment. All expenses from Chlorine Gas Supplier to be covered by Owner.
- 18. Assumes that groundwater produced from dewatering operations can be discharged into the existing storm drain system in accordance with approved permits, state and local regulations, and erosion control & sedimentation contract drawings & specifications.

#### **CONCRETE**

19. Assumes the existing concrete is of adequate structural integrity to allow for structural modifications.

#### **MISCELLANEOUS METALS**

20. Existing supports will be reused where possible in the filtration structure.

#### **PAINT & COATINGS**







Contract # 178-0407-NC (SS)

#### **Attachment #3 - Clarifications & Exclusions**

21. Assumes necessary coatings of concrete surfaces in the New Filter Basins excluding existing channels. Any channels that are continually used to process flow will not be coated.

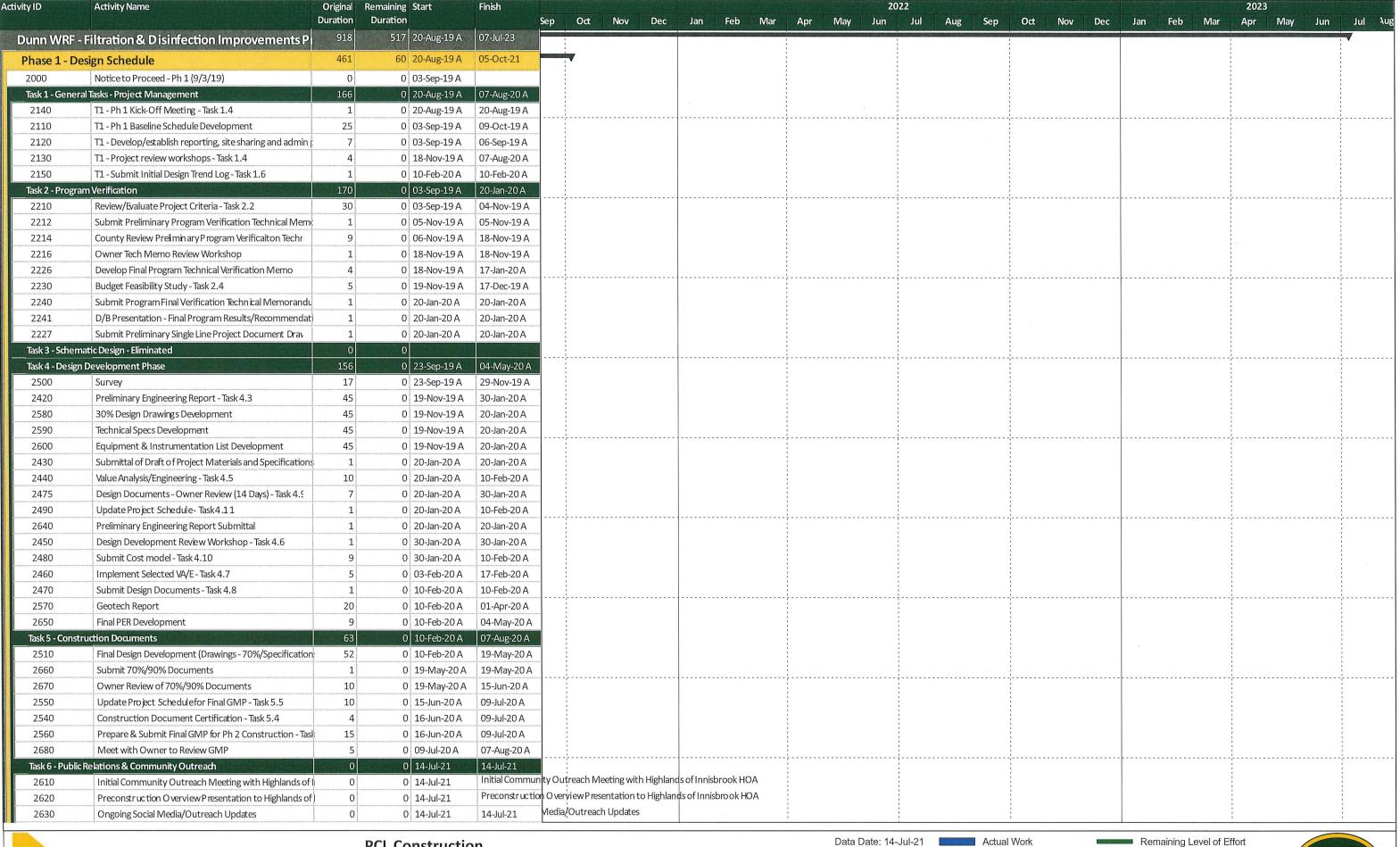
#### **PROCESS EQUIPMENT**

22. Assumes the existing filter media is considered non-hazardous and classified as construction debris.

#### **MECHANICAL**

- 23. Assumes the relocation of the turbidity analyzers from their current location. Sample points to remain at existing location.
- 24. Assumes that at all the piping tie-in points, the existing conditions of the piping is sound and of condition for operational use. Chlorine feed at the clarifiers is not to be rehabilitated as part of this project.

#### Attachment 4



PCL Construction

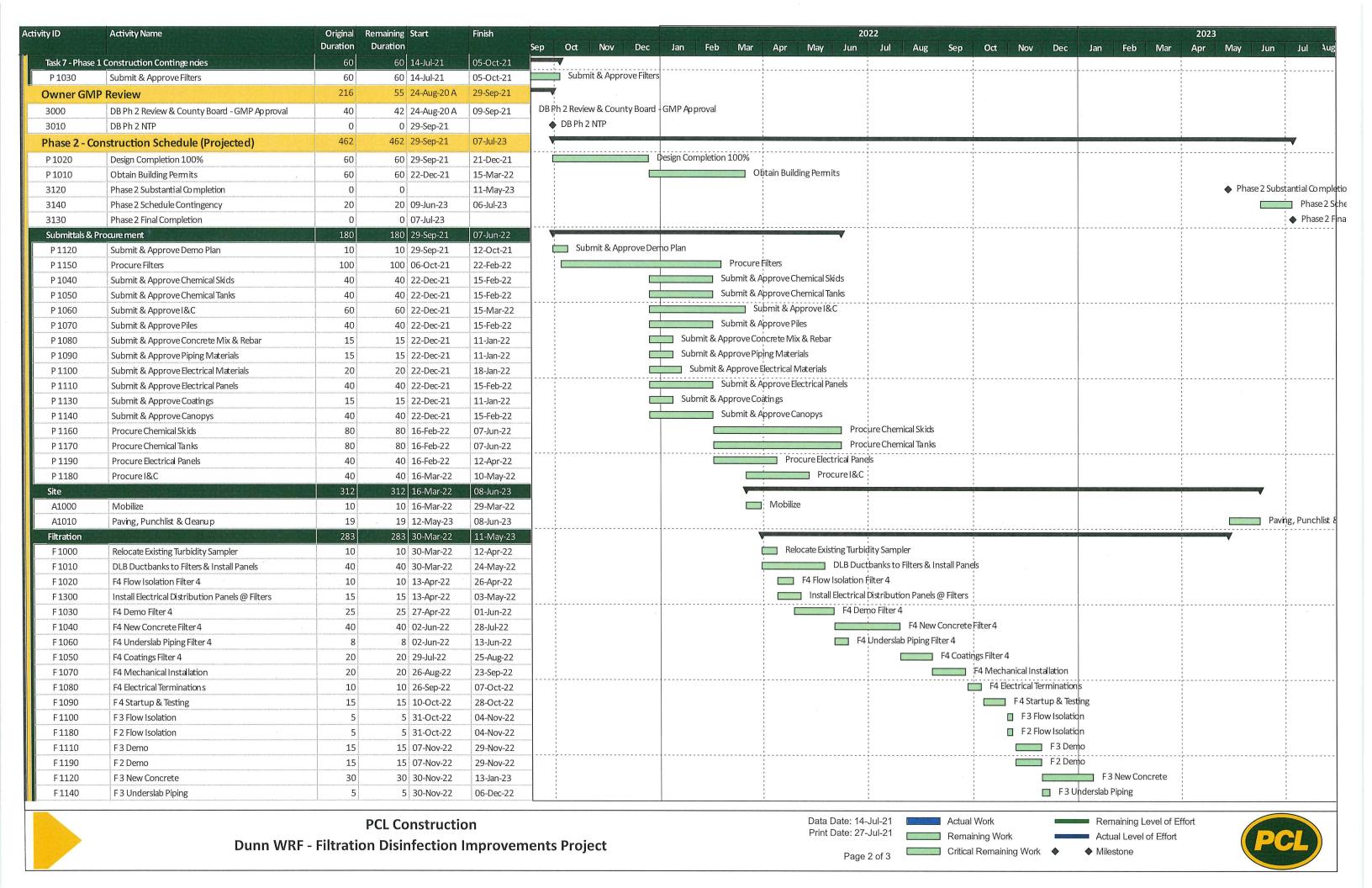
Dunn WRF - Filtration Disinfection Improvements Project

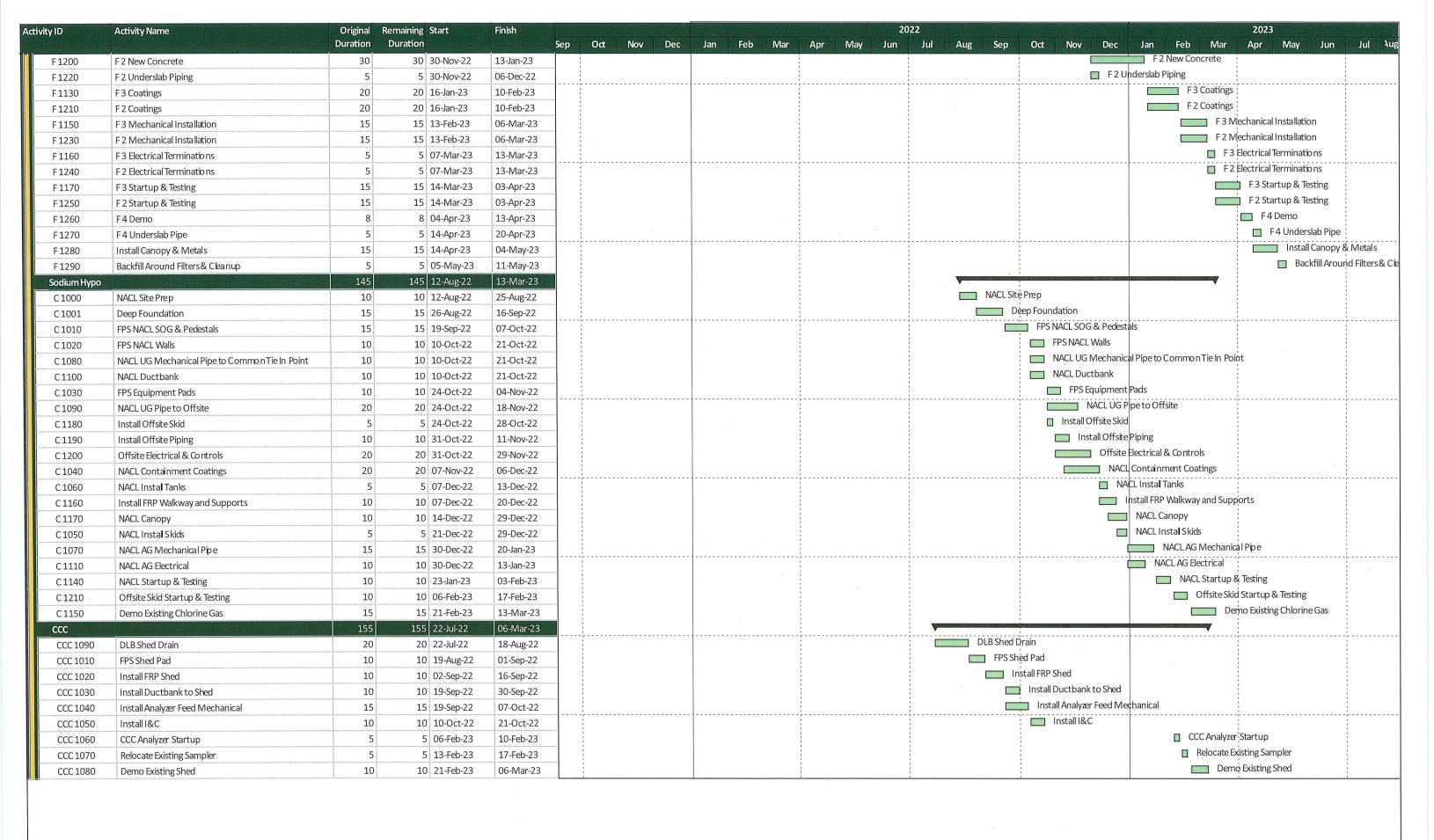
Data Date: 14-Jul-21
Print Date: 27-Jul-21
Page 1 of 3

Actual Work
Remaining Work
Critical Remaining Work

Remaining Level of Effort
Actual Level of Effort
Milestone















Contract # 178-0407-NC (SS)

## Attachment #5 – List of Potential Subcontractors and Major Suppliers

Description	Subcontractor/Supplier
DIV 01 - General Requirements	•
Demolition	PAW Demolition
Demolition	ICI Demolition
Demolition	Speedy Concrete Cutting
Demolition	Maxter Enterprises LLC
Demolition	Thunder Demolition
DIV 03 - Concrete	Thurider Bernollion
Concrete Installation	B&M Contracting Services, Inc.
Concrete Installation	Matcon Construction Services, Inc.
Concrete Installation	Integ-Crete Construction, Inc.
DIV 05 - Metals	integ-crete construction, inc.
Micellaneious Metals	Bar-Fab of Florida, Inc.
Micellaneious Metals	Bearing Point Construction, Inc.
Micellaneious Metals	T3 Fabricators
DIV 06 - Wood, Plastics, and Compo	1
FRP Platform	
FRP Platform	Mona Composite
DIV 09 - Finishes	Fibergrate Composite
	Supplied to the Continue of th
Painting and Coatings	Exceletech Coatings Applications, LLC
Painting and Coatings	Cypress Coatings
Painting and Coatings	Universal Coatings
DIV 13 - Special Construction	
Metal Canopy	Florida Metal Buildings
Metal Canopy	Steel Worx Solutions
Metal Canopy	Formella Construction
Metal Canopy	Caladesi Construction
Metal Canopy	Trident Building Systems, LLC
DIV 26 - Electrical	
Electrical	Cogburn Bros, Inc.
DIV 31 - Earthwork	
Drilled Concrete Piers	Keller
Deep Foundation Support	Earthtech
DIV 32 - Exterior Improvements	
Asphalt Paving	ACPLM, Inc.
Asphalt Paving	John W. Lord and Sons
DIV 40 - Process Integration	
Pipe and Valve Supply	Ferguson Waterworks
Pipe and Valve Supply	Core and Main
Pipe and Valve Supply	McDade Waterworks
Slide Gates	Hydro-Gate
Instrumentation	Rocha Controls
DIV 43 - Process Gas and Liquid Ha	ndling, Purification, and Storage Equipment
Chemical Feed Pumps	Jesco
Chemical Feed Pumps	TKM
Chemical Feed Pumps	Prominent
FRP Tanks	Augusta Fiberglass
FRP Tanks	Harrington Industrial Products
FRP Tanks	Plastanks
DIV 46	i mounito
Submersible Mixers	TBD
Cloth Media Filters	Aqua Aerobics
Ciotti media Filters	Aqua Actobics







Contract # 178-0407-NC (SS)

### Attachment #6 - Contingencies and Allowances

1. Project Permits and Fees: \$25,000

Allowance for phase II permits and fees.

2. Landscaping and Irrigation: \$15,000

Allowance for repair and restore landscaping and irrigation system.

3. Structural Repairs: \$153,000

Allowance for structural inspections and repairs for the existing filter basin as per the following:

- a. Concrete Walls & Floor crack repairs: \$68,000
- b. Concrete inspections: \$25,000
- c. Concrete spalling as described in DCP Appendix A: \$60,000
- 4. Unforeseen/Unknown Conditions and Undefined Work: \$200,000
- 5. General Conditions Extension: \$80,000/30 days

Allowance for delay damages and schedule extension for additional 30 days of general conditions for unforeseen/unknown conditions and / or Owner delay.

6. Deep Foundation Support System: \$220,000

Allowance for the Deep Foundation Support System under Disinfection Building structure.

7. Chlorine Contact Chamber Mixers: \$145,250

Allowance to furnish and install (2) new mixers at CCC.

- 8. Owner's contingency per Article 2.3: \$200,000
- 9. Design Builder Contingency: \$450,000

Contingency controlled by and for the Design-Builder to cover design and construction progression beyond the 70% design documents.

Cont	ingencies and Allowances	\$ 1,488,250
1	PERMITS AND FEES	\$ 25,000
2	LANDSCAPING AND IRRIGATION SYSTEM	\$ 15,000
3	STRUCTURAL REPAIRS	3.a, 3.b, 3.c
3.a	BASIN CONCRETE CRACK REPAIRS	\$ 68,000
3.b	BASIN CONCRETE INSPECTION	\$ 25,000
3.c	BASIN CONCRETE SPALLING REPAIRS	\$ 60,000
4	UNFORESEEN/UNKNOWN CONDITIONS AND UNDEFINED WORK	\$ 200,000
5	GENERAL CONDITIONS EXTENSION	\$ 80,000
6	DEEP FOUNDATION SUPPORT SYSTEM	\$ 220,000
7	CHLORINE CONTACT CHAMBER MIXERS	\$ 145,250







Contract # 178-0407-NC (SS)

## **Attachment #6 - Contingencies and Allowances**

8	OWNER'S CONTINGENCY – Article 2.3	\$ 200,000
9	DESIGN BUILDER CONTINGENCY	\$ 450,000

#### Allowance Items:

Design-Builder and Owner will work together to review the Allowance Items and Allowance Values based on design information then available to determine that the Allowance Values constitute reasonable estimates. Design-Builder and Owner will continue working closely together during the preparation of the design to develop Construction Documents consistent with the Allowance Values. Nothing herein is intended in any way to constitute a guarantee by Design-Builder that the Allowance Item in question can be performed for the Allowance Value.

No work shall be performed on any Allowance Item without Design-Builder first obtaining in writing advanced authorization to proceed from Owner.

Whenever the actual price for an Allowance Item is more than or less than the stated Allowance Value, the Contract Price shall be adjusted accordingly by Change Order.

#### **PCL** Construction, Inc.

# Pinellas County - Professional Design Build Services Dunn Water Reclamation Facility & Disinfection Improvements Project - Contract No. 178-0407 NC(SS)

All equipment to be billed at the blue book rates per the current version of equipment watch (www.equipmentwatch.com)

\*Travel expenses outside the Tampa Bay Metropolitan Statistical Area to be reimbursed in accordance with Florida Statutes.

Description of Management and Staff

Bil	llabi	le l	Rate

Description of Management and Staff	BII	iabie Rate
PCL Construction:		
Principal In Charge	\$	238.00 /hr
DB Manager	\$	192.00 /hr
Construction Manager	\$	185.00 /hr
Project Manager	\$	162.00 /hr
Chief Estimator	\$	182.00 /hr
Superintendent	\$	175.00 /hr
Commissioning Manager	\$	162.00 /hr
Estimator	\$	148.00 /hr
Project Engineer	\$	128.00 /hr
HSE Supervisor	\$	98.00 /hr
Foreman	\$	88.00 /hr
Project Administration	\$	65.00 /hr
Carollo Engineers:		
Principal Engineer	\$	265.00 /hr
Senior Engineer	\$	240.00 /hr
Project Professional	\$	205.00 /hr
Engineer	\$	135.00 /hr
Senior CADD Designer	\$	135.00 /hr
CADD Designer	\$	120.00 /hr
Sr. Administrative Assistant	\$	110.00 /hr
Clerk/Administrative	\$	80.00 /hr
Cogburn:		
Project Manager	\$	150.00 /hr
Electrician	\$	135.00 /hr
Estimator	\$	125.00 /hr

Rocha Controls:		
HMI/PLC Programmer	\$	145.00 /hr
Consulting/Design Engineer	\$	130.00 /hr
Design Engineer	\$	110.00 /hr
Field Service Technician	\$	110.00 /hr
Panel Builder	\$	65.00 /hr
i and builder	Ψ	00.00 /
Hyatt Survey:		
Senior Professional Surveyor and Mapper or Project Manager	\$	165.00 /hr
Professional Surveyor and Mapper	\$	135.00 /hr
Senior CADD Technician	\$	115.00 /hr
CADD Technician	\$	95.00 /hr
Dialogue:		
Principal/ Senior Public Relations Counselor	\$	215.00 /hr
Public Relations Specialist	\$	160.00 /hr
Graphic Design Subconsultant	\$	120.00 /hr
Web Programming Subconsultant	\$	120.00 /hr
PR Coordinator/Administrative Support	\$	60.00 /hr
MC <sup>2</sup> Engineers:		
Project Manager	\$	171.00 /hr
Chief Engineer	\$	195.00 /hr
Senior Engineer	\$	158.00 /hr
Project Engineer	\$	125.60 /hr
Engineer	\$	113.60 /hr
Geologist	\$	85.00 /hr
Sr. Technician	\$	73.80 /hr
Technician	\$	61.20 /hr
CADD Technician	\$	77.90 /hr
Clerical	\$	59.50 /hr